

Labelling of workplace hazardous chemicals

Code of Practice

2021





PN12649

ISBN Creative Commons

This copyright work is licensed under a Creative Commons Attribution-Noncommercial 4.0 International licence. To view a copy of this licence, visit creativecommons.org/licenses. In essence, you are free to copy, communicate and adapt the work for non-commercial purposes, as long as you attribute the work to Safe Work Australia and abide by the other licence terms.

Contents

Fo	reword		5		
1.	Introduction6				
	1.1.	When is a label under the WHS Regulation not required?	6		
	1.2.	Who has duties in relation to labelling hazardous chemicals?	8		
2.	Labell	ing hazardous chemicals – general information	10		
	2.1.	What information must be included on a label?	10		
	2.2.	Product identifier	10		
	2.3.	Disclosure of ingredients	11		
	2.4.	Manufacturer/importer information	12		
	2.5.	Label elements	13		
	2.6.	Expiry date	14		
	2.7.	Pipe work	15		
3.	Specia	al labelling situations	16		
	3.1.	Small containers	16		
	3.2.	Research chemicals or samples for analysis	17		
	3.3.	Decanted or transferred hazardous chemicals	18		
	3.4.	Chemicals with known hazards that are not supplied to another workplace	19		
	3.5.	Hazardous waste products	19		
	3.6.	Duplication of labelling elements	20		
	3.7.	Hazardous chemicals classified in the explosives hazard class	21		
	3.8.	Hazardous chemicals that are dangerous goods packaged for transport	21		
	3.9.	Consumer products	22		
	3.10.	Agricultural or veterinary chemical products	23		
	3.11.	Products containing nanomaterials	23		
de	3.12. finition	Labelling of products which pose a hazard but do not meet 'hazardous chemic 24	al'		
4.	Labell	ing design and layout	25		
	4.1.	Grouping information	25		
	4.2.	Orientation and size of label elements	25		
	4.3.	Placement	25		
5.	Other	labelling duties	26		
	5.1.	Containers found without correct labelling	26		
	5.2.	Reviewing and updating information on labels	26		
Ар	Appendix A—Glossary27				
-	-	B—Checklist for preparing a label			
Ар	Appendix C—Guide for selecting generic names35				
	Establi	Establishing the generic name			

Appendix D—Application of label elements	46	
D1. Structure of hazard statement text	46	
D2. Structure of precautionary statement text	46	
D3. Tables of label elements from the GHS	47	
D4. Additional non-GHS hazard statements	96	
Appendix E—Precedence rules for label elements9		
Multiple hazards and precedence of hazard information	99	
Appendix F—Hazard pictograms104		
Appendix G—Comparison of hazard pictograms with ADG class labels	.106	
Appendix H—Example labels109		
Appendix I—Other relevant information121		

Foreword

This code of practice on labelling of workplace hazardous chemicals is an approved code of practice under section 274 of the *Work Health and Safety Act 2011* (WHS Act).

An approved code of practice is a practical guide to achieving the standards of health, safety and welfare required under the WHS Act and the Work Health and Safety Regulation 2011 (WHS Regulation).

Under section 26A of the WHS Act duty holders must comply with an approved code of practice or follow another method, such as a technical or industry standard, if it provides an equivalent or higher standard of work health and safety than the standard required in this code.

A code of practice applies to anyone who has a duty of care in the circumstances described in the code. In most cases, following an approved code of practice would achieve compliance with the health and safety duties in the WHS Act, in relation to the subject matter of the code. Like regulations, codes of practice deal with particular issues and do not cover all hazards or risks that may arise. The health and safety duties require duty holders to consider all risks associated with work, not only those for which regulations and codes of practice exist.

Codes of practice are admissible in court proceedings under the WHS Act and WHS Regulation. Courts may regard a code of practice as evidence of what is known about a hazard, risk or control and may rely on the code in determining what is reasonably practicable in the circumstances to which the code relates.

An inspector may refer to an approved code of practice when issuing an improvement or prohibition notice. This may include issuing an improvement notice for failure to comply with a code of practice where equivalent or higher standards of work health and safety have not been demonstrated.

Scope and application

This Code is intended to be read by a person conducting a business or undertaking (PCBU). It provides practical guidance to PCBUs on how to label hazardous chemicals that are being manufactured or imported for use, handling or storage in Australia.

This code may be a useful reference for other persons interested in the duties under the WHS Act and WHS Regulation.

This code applies to a person conducting a business or undertaking involved in the manufacture or import of hazardous chemicals that will be used, or could reasonably be expected to be used, in workplaces covered by the WHS Act.

How to use this code of practice

This code includes references to the legal requirements under the WHS Act and WHS Regulation. These are included for convenience only and should not be relied on in place of the full text of the WHS Act or WHS Regulation. The words 'must', 'requires' or 'mandatory' indicate a legal requirement exists that must be complied with.

The word 'should' is used in this code to indicate a recommended course of action, while 'may' is used to indicate an optional course of action.

1. Introduction

This Code describes the type of information that is needed on labels for various hazardous chemicals so that users of these chemicals in workplaces can identify any hazards associated with the correct classification of the chemical and take appropriate steps to eliminate or minimise the risks.

1.1. When is a label under the WHS Regulation not required?

In general, a label is required for any substance, mixture or article classified as a hazardous chemical under the WHS Regulation. However, there are several types of hazardous chemical that are excluded from the labelling provisions under section335 of the WHS Regulation or exempted from coverage from all provisions in Part 7.1 of the WHS Regulation.

Hazardous chemicals supplied to a workplace before 1 January 2017

Under section 341 of the WHS Regulation, chemicals do not need to be labelled in accordance with the WHS Regulation if they were manufactured or imported before 1 January 2017, labelled in accordance with the 1994 National Code of Practice at that time and retain that label. The National Code of Practice for the Labelling of Workplace Substances 1994 [NOHSC: 2012 (1994)] was used to label workplace hazardous chemicals prior to 2017.

Chemicals labelled under the National Code of Practice for the Labelling of Workplace Substances

WHS Regulation section 341

Labelling hazardous chemicals—general requirement

The 1994 National Code of Practice for the Labelling of Workplace Substances [NOHSC: 2012 (1994)] was used to label workplace hazardous chemicals prior to 2017. Chemicals do not need to be labelled in accordance with the WHS Regulation if they were manufactured or imported and supplied before 1 January 2017, labelled in accordance with the 1994 National Code of Practice at that time and retain that label.

Food and beverages

WHS Regulation section 328

Application of Part 7.1

Food and beverage products that are packaged in a form intended for consumption do not require labelling under the WHS Regulation. However, large quantities must be labelled to meet workplace requirements. For example, a 100 L container of flammable alcoholic spirits must be labelled to meet WHS requirements, while a 750 mL bottle of the same spirits does not.

Therapeutic goods

WHS Regulation section 328

Application of Part 7.1

Therapeutic goods are regarded as correctly labelled under the WHS Regulation when labelled in accordance with Therapeutic Goods Administration (TGA) requirements and in a form:

• intended for human consumption

- for intake or administration to or by a patient or consumer, or
- intended for use for therapeutic purposes.

When not in a form intended for intake or administration to or by a patient or consumer, or for therapeutic purposes, workplace labelling must be used.

For example, a pharmacist repacks a 1 kg container of formulated tablets in smaller containers for dispensing to patients. The 1 kg container must comply with TGA labelling requirements. However, a 1 kg container of the same material in powdered form used by a pharmacist in manufacturing or formulating products must be labelled according to workplace labelling requirements.

For more information about the labelling and packaging of therapeutic goods you should refer to the information published by the Therapeutic Goods Administration (www.tga.gov.au).

Agricultural and veterinary chemical products

WHS Regulation section 335

Labelling hazardous chemicals

Agricultural and veterinary (agvet) chemicals must meet the labelling requirements of the *Agricultural and Veterinary Chemicals Code Act 1994*. Where an agvet chemical is also a workplace hazardous chemical, additional workplace labelling requirements apply under the WHS Regulation. The workplace labelling requirements for agvet chemicals are set out in section 3.10 of this Code.

Veterinary chemical products are not required to meet the additional workplace labelling requirements if they are:

- a veterinary chemical product within the meaning of the Agricultural and Veterinary Chemicals Code Act 1994 listed in the Poisons Standard, Part 4 of Schedule 4 and is packaged and supplied in a form intended for the direct administration to an animal for therapeutic purposes; or
- a veterinary chemical product within the meaning of the *Agricultural and Veterinary Chemicals Code Act 1994* listed in Part 4, Schedule 8 of the Poisons Standard.

The labelling of agvet chemicals is regulated by the Australian Pesticides and Veterinary Medicines Authority (the APVMA), who should be consulted for more information about labelling agvet chemicals (www.apvma.gov.au).

Cosmetics and toiletries

WHS Regulation section 335

Labelling hazardous chemicals

Under the WHS Regulation, cosmetics and toiletries packaged for consumer use are exempt from workplace labelling requirements. This includes sample bottles of cosmetics at retail stores and toiletries being used at a workplace.

However, when cosmetics or toiletries that are hazardous chemicals are stored, handled or used in the workplace and not packaged for consumer use, they must be labelled in accordance with workplace labelling requirements.

This includes cosmetics and toiletries in quantities that need to be repackaged, and any chemical intermediates and ingredients being used to manufacture cosmetics and toiletries.

WHS Regulation section 335

Labelling hazardous chemicals

A chemical is in transit if it is:

- supplied to, or stored at, a workplace in containers that are not opened at the workplace
- not used at the workplace
- kept at the workplace for not more than five consecutive days.

Hazardous chemicals that are in transit do not require labelling under WHS laws. The requirements for packaging and labelling of chemicals in transit are set out in various Australian transport laws and codes, including:

- the Australian Code for the Transport of Dangerous Goods by Road and Rail
- the Australian Code for the Transport of Explosives by Road and Rail
- the International Maritime Dangerous Goods Code
- the Civil Aviation Safety Regulation.

1.2. Who has duties in relation to labelling hazardous chemicals?

The WHS Regulation applies specific duties to various persons in relation to the correct labelling of workplace hazardous chemicals.

Where a chemical is regulated under more than one set of laws it will need to meet the labelling requirements placed upon it by all sets of laws. For example, workplace hazardous chemicals that are also agricultural and veterinary chemicals as defined in the Commonwealth's *Agricultural and Veterinary Chemicals Code Act 1994* must meet the requirements of both sets of laws.

Note that under the WHS Regulation, manufacturers and importers of a substance, mixture or article have an obligation to correctly classify that substance, mixture or article. To prepare a correct and accurate label for a hazardous chemical, you need to know the correct classification of the hazardous chemical.

The duties in relation to labelling hazardous chemicals are summarised below.

Manufacturers and importers of hazardous chemicals

WHS Regulation section 335

Labelling hazardous chemicals

The manufacturer or importer of a workplace hazardous chemical must ensure that the chemical is correctly labelled as soon as practicable after manufacturing or importing the hazardous chemical.

This means that the hazardous chemical must be labelled in accordance with the GHS and with Schedule 9 of the WHS Regulation.

A hazardous chemical is also labelled correctly if the label includes content that complies with another labelling requirement imposed by the WHS Regulation or by another law of a state/territory or of the Commonwealth and the content is the same, or substantially the same, as the content that is required by the WHS Regulation.

More information about correct labelling of hazardous chemicals is given throughout this Code.

WHS Regulation section 338

Supplier labelling hazardous chemicals

A supplier must not supply a hazardous chemical to a workplace if the supplier knows, or ought reasonably to know, that the chemical is not correctly labelled in accordance with section 335 of the WHS Regulation.

Persons conducting a business or undertaking that uses, handles or stores hazardous chemicals

WHS Regulation Part 7.1 Subdivision 3

Obligations of persons conducting a business or undertaking

A PCBU that uses, handles or stores hazardous chemicals must ensure that any hazardous chemical that is used, handled or stored at the workplace is correctly labelled in accordance with regulation 335 of the WHS Regulation.

Additionally, they must ensure:

- a hazardous chemical is correctly labelled if the chemical is manufactured at the workplace; or transferred or decanted from the chemical's original container at the workplace.
- so far as reasonably practicable, that containers are correctly labelled in accordance with section335 of the WHS Regulation while holding a hazardous chemical
- containers that are labelled for holding a hazardous chemical are used only for the use, handling or storage of the hazardous chemical.

The three duties directly above do not apply if the hazardous chemical is used immediately after being put into the container and the container is thoroughly cleaned after the chemical has been used, handled or stored so it is in a condition it would be in if the container had never contained the chemical.

A PCBU must also ensure, so far as is reasonably practicable, that a hazardous chemical in pipe work is identified by a label, sign or another way on or near the pipe work.

Note: a person who packages or re-labels a hazardous chemical with their own product name is considered to be a manufacturer and therefore will have the same obligations as the manufacturer or importer under the WHS Regulation to correctly label.

2. Labelling hazardous chemicals - general information

This chapter deals with the complete set of labelling elements that should be included on a container. A checklist for the preparation of a label is provided in <u>Appendix B</u>. In some situations it is not possible or reasonably practicable to legibly include the complete set of labelling elements on a label. Reduced label requirements are permitted in such situations. Guidance on the label requirements for these and other special situations is provided in Chapter 3 of this Code.

2.1. What information must be included on a label?

WHS Regulation Schedule 9

Classification, packaging and labelling requirements

A hazardous chemical is correctly labelled if the chemical is packed in a container that includes the following:

- is written in English
- the product identifier
- the name, Australian address and business telephone number of either the manufacturer or importer
- the identity and proportion disclosed, in accordance with Schedule 8 of the WHS Regulation, for each chemical ingredient
- any hazard pictogram(s) consistent with the correct classification(s) of the chemical
- any hazard statement(s), signal word and precautionary statement(s) that is consistent with the correct classification(s) of the chemical
- any information about the hazards, first aid and emergency procedures relevant to the chemical, which are not otherwise included in the hazard statement or precautionary statement
- the expiry date of the chemical, if applicable.

As a person conducting a business or undertaking (PCBU), you may include any information on the label that does not contradict or cast doubt on any other information that is required on the label.

The following additional information should also be included on the label, where available:

- an emergency phone number for specific poisons or treatment advice
- the overseas name, address and telephone number of the manufacturer or supplier
- a valid website or internet address
- reference to the safety data sheet (SDS), for example a statement on the label that says: 'Additional information is listed in the safety data sheet'.

If an emergency information service or Poisons Information Centre phone number is provided on the label, this arrangement should be confirmed with the service beforehand and copies of the SDS should be provided to them.

2.2. Product identifier

A product identifier is a unique name or number by which the chemical is to be known, and which allows the product users to identify the hazardous chemical. The product identifier must be the same as that listed in the SDS, and may be identical to the trade name.

The product identifier and details of ingredients should be grouped together and located at the most prominent position on the label, for example at the top or centre of the label, or on a front panel.

WHS Regulation Schedule 8

Disclosure of ingredients in safety data sheet

The chemical identity of an ingredient must be disclosed on the label in accordance with Schedule 8 of the WHS Regulation (Disclosure of ingredients). In some cases, a generic name may be used.

Disclosure of ingredient names is not required by the WHS Regulation for those ingredients that meet only physical and/or environmental hazard classifications, or for non-hazardous ingredients.

The identity of ingredients for the following GHS health hazard categories do not need to be disclosed because they are outside the scope of the WHS Regulation:

- acute toxicity—Category 5 (oral, dermal and inhalation)
- skin corrosion/irritation—Category 3
- aspiration hazard—Category 2
- aquatic toxicity (all categories)
- flammable gases—Category 2
- ozone depletion.

Use of generic names

A generic name may be used to identify an ingredient if the identity of an ingredient is genuinely commercially confidential, and if:

- the ingredient is in any of the following health hazard categories:
 - acute toxicity—Category 4 (oral, dermal, inhalation)
 - aspiration hazard—Category 1
 - serious eye damage/eye irritation-Category 2A
 - skin corrosion/irritation—Category 2, or
 - specific target organ toxicity (single exposure)—Category 3
- the ingredient does not cause the correct classification of the hazardous chemical to include any other hazard class or category within table 8.1 of the WHS Regulation
 - an exposure standard for the ingredient has not been established.

A guide for selecting generic names for ingredients is included in Appendix C of this Code.

Unknown or variable composition mixtures and complex reaction products

It may be difficult to identify the ingredients of certain complex mixtures. These include naturally occurring gases and oils, and complex reaction products. These products may contain several hundred unique ingredients and their composition may vary between batches.

A single technical name may be given to such chemicals, though as much ingredient information should be included on the label as is reasonably practicable. This may include the chemical families and subfamilies present in the hazardous chemical, and the ranges in which they are expected to be present.

Disclosing proportions of ingredients

For multiple ingredients, proportions should be listed in descending order by mass or volume. Ingredients not contributing to the hazard classification should also be listed, and where included, should be listed after the ingredients contributing to the hazard classification.

However, where the exact concentration of an ingredient is commercially confidential, the concentration of the ingredient can be disclosed using the following ranges:

- < 10 per cent</p>
- 10 < 30 per cent
- 30 60 per cent
- > 60 per cent.

The proportion of an ingredient should normally be disclosed using a narrower range, for example, for an ingredient present at 35 per cent, a range of 30–40 per cent should be used instead of 30–60 per cent.

Where possible, the percentage composition should add up to or indicate a total of 100 per cent, even if an estimate of non-hazardous ingredients needs to be provided.

Where the chemical identity or generic name of an ingredient that makes up a hazardous chemical is disclosed, the proportions of the ingredients must also be disclosed in an SDS.

Example of how ingredients can be represented on a label

Flammable Liquid A contains the following ingredients:

•	Toluene	55 per cent
•	Ethyl methyl ketone	40 per cent
•	Methanol	3.5 per cent
•	2-butanol	1 per cent
•	Xylene	0.5 per cent

As both xylene and 2-butanol are not hazardous to health at these concentrations, they are not required to be disclosed in the ingredients section of the label. However, as they both have exposure standards it is good practice to disclose them both on the label.

The ingredients and their proportions may be disclosed on the label using the exact proportions:

Flammable Liquid A contains:

•	Toluene	55 per cent
•	Ethyl methyl ketone	40 per cent
•	Methanol	3.5 per cent

Methanol
Non-hazardous ingredients
3.5 per cent
1.5 per cent

If the ingredient proportions are commercial-in-confidence, they may be disclosed on the label using a range:

Flammable Liquid A contains:

•	Toluene	30 – 60 per cent
•	Ethyl methyl ketone	30 – 60 per cent
•	Methanol	< 10 per cent

2.4. Manufacturer/importer information

The label must include the Australian contact details of the manufacturer or importer. The required contact details include the manufacturer or importer's name, Australian address and business telephone number.

Additional information, including details of an overseas manufacturer or supplier—for example a website or internet address—may be included on the label.

The manufacturer or importer identification may be provided in a less prominent position on the label, for example the back portion of the label. It should be grouped with the expiry date, where applicable.

2.5. Label elements

The combination of label elements required on the label of a hazardous chemical is directly linked to its hazard classification. Label elements apply to hazard categories and must be determined as specified in the GHS.

Appendix D includes tables listing all the elements that apply to each hazard class and category or division.

The signal word, hazard pictograms and hazard statements should be grouped together in a prominent position on the label and located either immediately following or adjacent to the product identifier and chemical ingredients.

Some non-hazardous chemicals may still pose a risk to people or the environment, for example dry ice (solid carbon dioxide). These chemicals will not have hazard pictograms, hazard statements, signal words or precautionary statements; however, their labels for these products should include information on their hazards and safety precautions. For example, the label for dry ice should include information on the asphyxiation hazard and precautions for handling to avoid cryogenic burns.

Labels should be suitably durable to remain clear and legible throughout the expected life of the product, and to minimise the risk of labels being eroded by the contents of the container.

Signal words

Signal words are used to indicate the relative level of severity of a hazard. The GHS uses 'Danger' and 'Warning' as signal words. 'Danger' is used for a more severe or significant hazard, while 'Warning' is used for the less severe hazards.

Only one signal word should be present on any one label. If the signal word 'Danger' applies, then the signal word 'Warning' should not appear on the label.

Signal words should be represented in bold and upper-case text.

Hazard statements

Hazard statements describe the nature of a hazard, including the degree of hazard, where appropriate. A unique hazard statement is assigned to each hazard class and category. The hazard statements and corresponding hazard class and category are provided in Appendix D. All relevant hazard statements must appear on the label. Where a hazard classification results in hazard statements with duplicate information, the information should only appear once, in line with the rules of precedence outlined in Appendix E.

Additionally, Appendix D lists 12 non-GHS hazard statements that should be included on the label, where relevant.

A unique hazard statement code is assigned to each hazard statement. The hazard statement code is intended to be used for reference purposes only. It is not part of the hazard statement and should not be used to replace it or be included on the label.

Hazard statements should be represented in bold and sentence case text.

Precautionary statements

Precautionary statements describe the recommended measures that should be taken to minimise or prevent adverse effects resulting from exposure to, or improper storage or handling of, a hazardous chemical. Precautionary statements are assigned to each hazard class and category.

Precautionary statements are separated into five categories:

- prevention statements refer to precautions to be taken to prevent an accident or exposure
- response statements refer to instructions in case of an accident
- storage statements refer to instructions for safe storage of the chemical
- disposal statements refer to appropriate disposal instructions

• general statements are for use as appropriate.

The precautionary statements that correspond to each hazard class and category are provided in Appendix D. Not all precautionary statements relating to a particular hazard classification need to be used on the label. As a guide, a maximum of between six and ten precautionary statements should appear on the label, depending on the nature and severity of the hazards.

Where a hazard classification results in duplicate precautionary statements, the information should only appear once in line with the rules of precedence outlined in <u>Appendix E</u>.

A combination of precautionary statements may be used to save label space, improve readability and to provide flexibility in the application of precautionary phrases.

Related precautionary statements should be grouped together on a label to allow for ease of location. Precautionary statements should be printed in sentence case text.

A unique precautionary statement code is assigned to each precautionary statement. The precautionary statement code is intended to be used for reference purposes only. It is not part of the precautionary statement and should not be used to replace it or be included on the label.

The general precautionary statements refer to general precautionary measures to be taken, for example:

- if medical advice is needed, have product container or label at hand
- keep out of reach of children
- read label before use.

Unlike other precautionary statements, general precautionary statements are not linked to particular hazard classes or categories and their inclusion on labels of workplace hazardous chemicals is not mandatory.

Where general precautionary statements are used, they should be located in a prominent position on the label, for example adjacent to the product identifier. General precautionary statements should be printed in sentence case text.

Hazard pictograms

The GHS specifies nine hazard pictograms, having regard to physical, health and environmental hazards. These are provided in Appendix F of this Code.

Hazard pictograms must be included on the label in most cases. In some circumstances however, pictograms may be omitted from the label in line with the rules of precedence outlined in Appendix E. In all other cases, where pictograms are required, all the relevant hazard pictograms must be included on the label.

Hazard pictograms should be in the shape of a square set at an angle of 45° (i.e. diamondshaped) on its point. The hazard pictograms should have a black symbol on a white background with a red border or frame of sufficient width to be clearly visible. Pictograms with a black border may also be used.

Class labels required for the transport of dangerous goods as per the *Australian Code for the Transport of Dangerous Goods by Road and Rail* (the ADG Code) may be used instead of the relevant hazard pictograms specified in the GHS, where they are consistent. A comparison of the hazard pictograms as specified in the GHS and the ADG Code class labels is provided in Appendix G¹.

2.6. Expiry date

If a chemical has an expiry date it must be provided on the label. For example, where degradation or decomposition of the chemical may occur over time, with the result that the hazard classification of the chemical changes, or where the chemical is no longer within

¹ GHS pictograms can be downloaded from the GHS page on the UNECE website. Transport of Dangerous Goods class labels can be downloaded from the National Transport Commission website

acceptable specifications for potency and stability. For example, ethers may form explosive peroxides over time.

An expiry date may be provided in a less prominent position of the label, for example the back portion of the label. It should be grouped with any manufacturer or importer identification information. An expiry date should be represented in sentence case text.

2.7. Pipe work

WHS Regulation section 343

Labelling hazardous chemicals-pipe work

You must ensure, so far as is reasonably practicable, that a hazardous chemical in pipe work is identified by a label, sign or another way on or near the pipe work.

The identification used should communicate information relevant to the identity of the chemical, its hazards and any necessary precautions to be observed.

Methods for identifying hazardous chemicals in pipe work may include:

- signs adjacent to pipe work
- markings on the pipe work, for example colour coding (refer to AS 1345–1995: Identification of the contents of pipes, conduits and ducts for guidance)
- schematic layouts displayed prominently.

3. Special labelling situations

This chapter outlines requirements and guidelines for labelling hazardous chemicals in special situations where the full requirements do not apply. As a person conducting a business or undertaking (PCBU), you should always aim to provide as much information on the hazards and safe use of the chemical on the label as possible.

Note that the information contained in this chapter may not be suitable for chemicals that are regulated under more than one set of laws (for example workplace hazardous chemicals that are also agricultural and veterinary chemicals as defined in the Commonwealth's *Agricultural and Veterinary Chemicals Code Act 1994* must meet the requirements of both sets of laws). The manufacturer or importer must ensure that the chemical is correctly labelled with respect to all applicable laws.

Under the WHS Regulation, reduced labelling is permitted for hazardous chemicals that are:

- supplied in small containers
- research chemicals or samples for analysis
- decanted or transferred
- not supplied to another workplace, and where the hazards are known to the workers using the chemical
- hazardous wastes
- classified into the explosives hazard class and are not explosive articles
- agricultural and veterinary chemicals.

This chapter also provides guidance on the acceptability of labels prepared in accordance with other labelling systems and handled in a workplace, specifically:

- hazardous chemicals classified in the explosives hazard class and labelled in compliance with the Australian Code for the Transport of Explosives by Road and Rail
- dangerous goods labelled in compliance with transport requirements2
- consumer products
- agricultural or veterinary chemical products that are labelled in accordance with the requirements of the Australian Pesticides and Veterinary Medicines Authority.

3.1. Small containers

WHS Regulation Schedule 9

Classification, packaging and labelling requirements

Where a hazardous chemical is packaged in a container that is too small to attach a label with all the information that is required of hazardous chemical labels, then the label must be written in English and include the following:

- the product identifier
- the name, Australian address and business telephone number of either the manufacturer or importer
- a hazard pictogram or hazard statement that is consistent with the correct classification of the chemical
- any other information required for hazardous chemicals labels in general that is reasonably practicable to include.

Priority should be given to the inclusion of those labelling elements relating to the most significant hazards of the hazardous chemical.

The most significant hazard will vary from chemical to chemical, and will be dependent upon, for example, likely routes of exposure based on its physical state (i.e. whether it is a gas,

² Dangerous goods that are labelled to comply with transport requirements and are stored in a workplace may also need to comply with requirements as specified in the Australian Code for the Transport of Dangerous Goods by Road and Rail (ADG Code).

liquid or solid), its packaging and its intended use.

Examples of 'the most significant hazard'

The information relating to a hazardous chemical's inhalation hazard properties may be considered most significant for a paint that is intended for application using a spray gun, but not where it is intended for application using a brush.

The information relating to dermal toxicity may be considered most significant for a chemical that is packaged in an ampoule (i.e. where spillage could occur during opening), but not where the chemical is packaged in a ready-to-use syringe.

For hazardous chemicals with multiple hazard categories, the most stringent set of precautionary statements should be selected. This is appropriate for situations where rapid action or response may be crucial following accidental exposure, and therefore information relating to these actions should be included in preference to non-critical information.

Example of 'the most stringent set of precautionary statements'

If a chemical can cause long-term systemic effects, and is also acutely toxic, then the first aid measures for acute toxicity will normally take precedence over those for longer term effects. However, medical attention for the delayed health effects may take precedence in some cases, even if it is not associated with immediate symptoms of exposure.

Where certain hazard or other information has been omitted from the label, it is recommended that alternative means for communicating the information should be used. The complete set of hazard and other information may be included on an outer box (for example for a box containing several very small ampoules), a swing tag, insert or leaflet inside a box.

Examples of acceptable labels for small containers are provided in Appendix H.

3.2. Research chemicals or samples for analysis

A research chemical is a substance or mixture that is manufactured in a laboratory for the purposes of genuine research and not for use or supply to others for a purpose other than genuine analysis or research. A chemical that is supplied commercially to another workplace is not included under the meaning of 'research chemical or samples for analysis' under any circumstances.

WHS Regulation Schedule 9

Classification, packaging and labelling requirements

If a hazardous chemical is a research chemical or sample for analysis, the label must, at a minimum, be written in English and include the product identifier and a hazard pictogram or hazard statement that is consistent with the correct classification of the chemical.

A research chemical or sample for analysis must be correctly classified and the identity of the substance or mixture must be determined.

The product identifier of a research chemical or sample for analysis may be:

- the actual name of the chemical
- a recognised abbreviation or acronym
- a chemical formula, structure or reaction components.

When the identity of a research chemical or sample for analysis is not known this should be indicated clearly on the label. Labels for research chemicals or samples for analysis should include as much hazard information as possible, based on the identity and the known or suspected hazards.

Where labelling the actual laboratory container is impractical due to its size or the conditions under which it is used, other methods of providing the information can be used, for example a secure swing tag, a sign attached to supporting apparatus or labelling an outer container.

For example, for a rack of test tubes, rather than label each individual test tube containing the same hazardous chemical, you may attach a label to the rack using a swing tag.

3.3. Decanted or transferred hazardous chemicals

WHS Regulation Schedule 9

Classification, packaging and labelling requirements

If a hazardous chemical is decanted or transferred from the container in which it was packed and it will not be used immediately or it is supplied to another worker or someone else at the workplace, the label must, at a minimum, be written in English and include the following:

- the product identifier
- a hazard pictogram or hazard statement consistent with the correct classification of the chemical.

Note: Chemicals regulated under more than one set of laws may have additional labelling requirements when decanted or transferred to another container. For example, agvet chemicals typically require a label under the *Agricultural and Veterinary Chemicals Code Act 1994* when transferred to another container for supply, and authorisation may be required for this activity. For more advice refer to the relevant regulatory authority.

For the purposes of this Code, *decant* means to transfer a hazardous chemical from a correctly labelled container to another container within a workplace. Such a container may range from a small flask in a research laboratory to a large vessel that is used to contain reaction components prior to use in a mixing or reaction process. *Decant* does not include rebottling or repacking a chemical for supply to another workplace.

Where the entire amount of a decanted hazardous chemical will be used immediately, labelling of its container is not required.

A decanted hazardous chemical can only be considered to be used immediately in situations where:

- it is not left unattended by the person who decanted it
- it is used only by a person present at the decanting process
- the container is subsequently rendered free from any hazardous chemical immediately after use, so the container is in the condition it would be in if it had never contained the chemical.

Examples

Example 1: the hazardous chemical is considered to be used immediately:

A sample of hydrocarbon solvent is dispensed from a bulk container into a 15 L container by Worker A. All of the decanted hydrocarbon solvent in the 15 L container is then used immediately by Worker A in the same shift. No hydrocarbon solvent is left in the 15 L container (as though it had never contained the chemical). The container with the dispensed solvent is not left unattended by Worker A before it is used.

Example 2: the hazardous chemical is not considered to be used immediately:

A sample of hydrocarbon solvent is dispensed from a bulk container into a 15 L container by Worker A. The solvent in the 15 L container is not completely used up by Worker A at the end of his/her work shift. Worker A has not left the container with the dispensed solvent unattended during the shift. The remainder of the solvent is left for Worker B.

Where a container is repeatedly used for decanting as part of normal work procedures or processes, a permanent label should be attached to the container. Permanently labelled containers must not be used to contain any other substances or mixtures than those specified on the label.

3.4. Chemicals with known hazards that are not supplied to another workplace

WHS Regulation Schedule 9

Classification, packaging and labelling requirements

If a hazardous chemical is not being supplied to another workplace and the hazards associated with the chemical are known to the workers involved in using, handling or storing the chemical, then the label must, at a minimum, be written in English and include the following:

- the product identifier
- a hazard pictogram or hazard statement that are consistent with the correct classification of the chemical.

Where a hazardous chemical will not be supplied to another workplace, and your workers involved in its handling have sufficient knowledge of the associated hazards, then you may omit some of the information normally required in a label. The label should communicate enough information on the hazards as necessary to ensure its safe use.

Examples of labelling chemicals that are not supplied to another workplace

Example 1:

Hazardous Chemical A is manufactured at Site A. Batch samples of Hazardous Chemical A are routinely sent to a laboratory at the same manufacturing site for analysis. Samples of Hazardous Chemical A are handled on a regular basis at the on-site laboratory, and the hazards are well known by the workers. Reduced labelling is permitted for the batch samples.

Example 2:

Active Constituent A is manufactured at Site A and then later formulated into an end-use product, Agricultural Chemical Product A. The end-use product is formulated at the same facility, Site A, where the active ingredient is manufactured, and the workers undertaking the formulation step are aware of the hazards. In this case, the reduced labelling is permitted for Active Constituent A. However, Agricultural Chemical Product A must be labelled with all requisite labelling information.

Example 3:

If Active Constituent A from Example 2 is transported to a different facility, Site B, for formulation into the end-use product Agricultural Chemical Product A, even where both facilities are owned and operated by the same company, Active Constituent A must be labelled with all requisite labelling information.

3.5. Hazardous waste products

Hazardous waste products must be identified and correctly classified so far as is reasonably practicable. Where it is not reasonably practicable to classify waste material, the hazard classification should be estimated using a precautionary approach based on the known or likely constituents of the waste.

WHS Regulation Schedule 9

Classification, packaging and labelling requirements

If it is reasonably likely that a waste product is a hazardous chemical, then the label on the container of the hazardous waste must be written in English and at a minimum, include the following:

- the product identifier
- the name, Australian address and business telephone number of either the manufacturer or the importer
- a hazard pictogram and hazard statement that are consistent with the correct classification of the chemical.

The product identifier should reflect the nature of the waste as closely as possible and may depend on the extent of knowledge about the components of the waste. Examples of product identifiers may include:

- chlorinated solvent waste
- flammable waste
- chromium VI waste
- heavy metal waste.

Labels for hazardous wastes should include as much hazard information as reasonably practicable based on what is known about its identity and any suspected hazards. The label of any hazardous wastes should also include, where possible, the following information:

- the identity of any known or likely hazardous constituents or impurities and their proportions (for example 'contains chromium VI, 5 per cent' or 'may contain trace levels of organic peroxides')
- relevant precautionary statements
- relevant first aid and safety directions
- any other information that may assist identification of the hazardous waste and its associated hazards.

If you have made every reasonable attempt to identify and classify the chemical waste and have been unsuccessful, you should clearly indicate this on the label.

3.6. Duplication of labelling elements

WHS Regulation section 335

Labelling hazardous chemicals

A hazardous chemical is correctly labelled if:

- the selection and use of label elements is in accordance with the GHS and it complies with Part 3 of Schedule 9 of the WHS Regulation, or
- the label includes content that complies with another labelling requirement of the WHS Regulation or required by another law [of this State or] of the Commonwealth and the content is the same, or substantially the same, as the content that is required by Part 3 of Schedule 9.

If a hazardous chemical is correctly labelled in accordance with other laws that apply to the chemical, then GHS statements are not required providing the label already contains content that is the same, or substantially the same, as the content that is required by Part 3 of Schedule 9.

For example, if the label on a hazardous chemical that is correctly labelled in accordance with another Commonwealth law contains the hazard statement 'Repeated exposure may cause allergic disorders', the GHS statement 'May cause an allergic reaction' would not be required because the two statements are sufficiently similar.

Similarly, it is possible to have redundant GHS label elements where a hazardous chemical meets the criteria for more than two similar hazard classes in the GHS. Redundant information should not be included on a label. Rules of precedence of certain label elements,

and general guidance that should be used to determine when elements may be omitted from a label, are provided in Appendix E.

3.7. Hazardous chemicals classified in the explosives hazard class

WHS Regulation Schedule 9

Classification, packaging and labelling requirements

If a hazardous chemical is classified in the explosives hazard class, it must be packed in a container that has a label in English that complies with the *Australian Code for the Transport of Explosives by Road and Rail* and includes the following:

- the proper shipping name and UN number of the chemical
- any hazard pictogram, any hazard statement and any precautionary statement consistent with the correct classification of the chemical in relation to health hazards.

The Australian Code for the Transport of Explosives by Road and Rail (Explosives Code) outlines requirements for labelling of explosives. This labelling regime is designed primarily for the communication of physical hazards of explosives during their transport.

3.8. Hazardous chemicals that are dangerous goods packaged for transport

Where a hazardous chemical has been packaged and labelled in accordance with dangerous goods transport requirements and is in transit, the hazardous chemical is not subject to workplace labelling requirements. Where workplace hazardous chemicals are not in transit, they must have all of the required labelling information.

Hazardous chemicals that are classified as dangerous goods and transported by road or rail must comply with the labelling or marking requirements that are specified in the *Australian Code for the Transport of Dangerous Goods by Road and Rail* (the ADG Code). Transport markings and class labels of the ADG Code are designed primarily to assist emergency services personnel in case of an accident or emergency.

Note: The ADG Code refers to dangerous goods pictograms as Class or Division labels. Other information required on a package or container is referred to as 'markings'. The size and colour of labels and markings required for transport are specified in the ADG Code.

The ADG Code recognises the GHS as an appropriate labelling system for inner packages of dangerous goods during transport. As this code describes GHS-compliant labelling, labels prepared in accordance with this code should meet the inner package labelling requirements prescribed in the ADG Code for dangerous goods during transport.

To meet both workplace and transport labelling requirements, additional health and safety information may be required on some transport containers. The additional information would generally relate to chronic health hazards, which are not regulated for transport purposes.

For outer packaging of transport containers used within the workplace, workplace labelling requirements may be met by attaching to the container a supplementary panel or label that includes the additional information. The additional information should be clearly distinguishable from the information required to meet transport laws.

Combined labelling with ADG Class labels

Pictograms from the GHS may be substituted with correct ADG Code class labels where both represent the same hazard. A label for a workplace hazardous chemical that is a dangerous good for transport may include a mixture of GHS pictograms and ADG class labels for separate hazards, but should not include a class label and pictogram for the same hazard. For example, an ADG Flammable Liquid Class label can replace a GHS Flame pictogram, but both the Flame pictogram and the flammable liquid class label should not be included on the same label for a workplace chemical. Where a GHS pictogram appears on the same container as a transport label, the GHS pictogram should be used as part of a complete GHS label.

The ADG Code prescribes minimum sizes for ADG class labels. When preparing labels to meet both workplace and transport requirements the requirements of the ADG Code must be met.

Examples of combined ADG and GHS labels can be found in Appendix H.

Labelling of chemicals stored or transported in multiple layers of packaged

Chemicals may be stored, handled or transported in multiple layers of packaging. This most commonly occurs when chemicals are packaged for transport.

GHS labelling must be applied to the innermost layer of packaging to provide information to the user when the chemical is used. If GHS labelling is not applied to the innermost layer of packaging the chemical will be incorrectly labelled when removed from its intermediate or outer packaging.

The outer layer of packaging (often referred to as an overpack) can be labelled in accordance with the ADG Code for transport without GHS labelling being required. However, if the chemical is expected to be used, handled or stored in the outer or intermediate layers of packaging then GHS information should also be provided on those layers to ensure it is available for workers.

Examples of the arrangement of GHS labels for multiple layers of packaging can be found in Annex 7 of the GHS.

3.9. Consumer products

WHS Regulation section 335

Labelling hazardous chemicals

A hazardous chemical does not need to meet the labelling requirements under the WHS Regulation if the chemical is a consumer product labelled in accordance with the Standard for the Uniform Scheduling of Medicines and Poisons November 2016 (the Poisons Standard), with the original label on its container and if it is reasonably foreseeable that the hazardous chemical will be used in the workplace only:

- in a quantity that is consistent with consumer household use
- in a way that is consistent with consumer household use
- in a way that is incidental to the nature of the work carried out by a worker using the chemical.

The following example shows how to distinguish between a consumer product and a workplace hazardous chemical.

Toilet cleaner is sold in 750 ml bottles for domestic use and is sold in 20 L containers to commercial cleaning businesses. The 750 ml bottle is intended for domestic use and does not need to be labelled in accordance with the WHS Regulation.

However, it is reasonably foreseeable that, due to the package size of the 20 L product, it would be used in a workplace rather than in a domestic situation. Therefore, the 20 L product must be labelled according to workplace labelling requirements.

Dual use products

Some hazardous chemicals may be intended for supply to both the consumer household markets and workplaces in identical containers and packaging. These products are sometimes referred to as dual use products. A dual use product label may need to comply with the Poisons Standard labelling requirements, the workplace labelling requirements or both.

Workplace labelling requirements apply if the manufacturer or importer determines that the use, handling and storage of the product are predominantly related to a work activity.

Poisons Standard labelling requirements apply to all poisons unless they are packed and sold solely for industrial, manufacturing, laboratory or dispensary use.

Where a hazardous chemical is also a poison intended for predominantly but not solely workplace use, both labelling requirements apply.

Examples of combined WHS and Poisons Standard labelling can be found in Appendix H.

3.10. Agricultural or veterinary chemical products

WHS Regulation Schedule 9

Classification, packaging and labelling requirements

Agricultural and veterinary chemicals must have a label in English that complies with the requirements of the *Agricultural and Veterinary Chemicals Code Act 1994* and also includes the following:

any hazard statement that is consistent with the correct classification of the chemical, and any precautionary statement that is consistent with the correct classification of the chemical.

'Agricultural or veterinary chemical' refers to any agricultural chemical product or veterinary chemical product as defined in the *Agricultural and Veterinary Chemicals Code Act 1994* (*Cth*).

The Australian Pesticides and Veterinary Medicines Authority (APVMA) labelling codes for agricultural and veterinary chemical products are the *Ag Labelling Code* and the *Veterinary Labelling Code*, respectively. You may omit the hazard pictogram and signal word from the labels of these chemicals. However, the label must contain hazard statements and precautionary statements for all of the intrinsic hazards of the product.

GHS statements are not required where the agvet chemical label already contains content that is the same, or substantially the same, as the GHS statements.

The APVMA labelling codes require that GHS information be placed in a separate box on the label. For more information about labelling of agricultural or veterinary chemical products please refer to the labelling codes published by the APVMA.

3.11. Products containing nanomaterials

For engineered or manufactured nanomaterials or chemicals containing engineered or manufactured nanomaterials, it is recommended that labels be prepared in accordance with this Code unless there is evidence that the nanomaterials are not hazardous.

The following label statements are recommended for products containing nanomaterials when the hazards are not fully characterised:

- Contains engineered/manufactured nanomaterials. Caution: Hazards unknown.
- Contains engineered/manufactured nanomaterials. Caution: Hazards not fully characterised.

These phrases are for use on an interim basis, as the manufacturer/importer has an ongoing duty to correctly classify the chemical and include information on known hazards on the label in accordance with the WHS Regulation. They should review any new or significant information in relation to any hazardous chemicals they import or manufacture. A review of the literature and other relevant sources of information should be undertaken on a regular basis.

3.12. Labelling of products which pose a hazard but do not meet 'hazardous chemical' definition

Some products have hazards consistent with GHS hazard classes and categories, but do not meet the definition of a hazardous chemical because they are not substances, mixtures or articles. For example, products where the active ingredient is a live bacterium. Other products may have hazards that are not classified under the GHS, such as radioactive materials.

The requirements for labelling hazardous chemicals do not apply to such products, however you must still identify, communicate and manage risks as far as reasonably practicable, in accordance with the WHS Act. GHS label elements should not be used if the product is not classifiable under the GHS.

4. Labelling design and layout

The label must be written in English.

The size of a label should be:

- large enough to contain all of the relevant hazard and other information in a size and style that is easily visible and legible in the workplace
- appropriate to the size of the container, with larger labels present on larger containers.

The information on a label may be presented using one or more panels, or sections, dependent on the size and shape of the container. The label should be firmly secured to the outside of the container and should be visible in the normal storage position. The label should be sufficiently durable so as to remain legible and firmly attached to the container for the foreseeable lifetime of the product under normal storage and handling conditions.

4.1. Grouping information

A label should group specific information together so that hazard or precautionary information can be easily located.

4.2. Orientation and size of label elements

The text, hazard pictograms and other information on a label should be of a size and style that is easily legible and is appropriate to the size of the label and container.

The following table is provided as a guide for the minimum dimensions for hazard pictograms and sizes of text on containers of various capacities. The dimensions are intended to be measured along the edges of the pictograms. They are suggested sizes only and are not mandatory.

Container capacity	Minimum hazard pictogram dimensions	Minimum text size
≤ 500 mL	15 x 15 mm	2.5 mm
> 500 mL and \leq 5 L	20 x 20 mm	3 mm
> 5 L and \leq 25 L	50 x 50 mm	5 mm
≥ 25 L	100 x 100 mm	7 mm

 Table 1 Recommended sizes for label elements

Refer to the ADG Code for marking requirements for dangerous goods being transported.

4.3. Placement

The label should be placed on the body of the container and be clearly visible to the user. Unless it is unavoidable, labels should always be placed on the container, not the lid. This is to avoid confusion if lids are swapped or removed.

The information and hazard pictograms on any label should be printed in a colour or colours that provide a distinct contrast to the background colour.

5. Other labelling duties

WHS Regulation section 342

Labelling hazardous chemicals—containers

As a person conducting a business or undertaking (PCBU) who manufactures hazardous chemicals at the workplace or decants or transfers a hazardous chemical from its original container, you must ensure that the container is correctly labelled in accordance with section 335 of the WHS Regulation.

You must also ensure, so far as is reasonably practicable, that a container that stores a hazardous chemical is correctly labelled in accordance with WHS Regulation, section 335 while the container contains the hazardous chemical.

The PCBU at the workplace must also ensure that a container labelled for a hazardous chemical is used only for the use, handling or storage of that hazardous chemical.

These requirements do not apply if the hazardous chemical is used immediately after it is put into the container and the container is thoroughly cleaned immediately after the hazardous chemical is used, handled or stored to the condition it would be in if it had never contained the hazardous chemical.

5.1. Containers found without correct labelling

If you find that a container of a hazardous chemical is not correctly labelled in accordance with the WHS Regulation, you should attach the product identifier to the container. You should not use a hazardous chemical that is not correctly labelled. Store it in isolation until it is appropriately labelled.

If the product identifier of an unlabelled chemical is not known, this should be clearly marked on the container, for example by attaching a label to the container with the statement:

Caution—Do Not Use—Unknown Substance

You should take steps to identify and correctly label the unknown chemical substance. Where the chemical cannot be identified and labelled correctly, the contents should be disposed of in accordance with relevant environmental regulations and, where necessary, in consultation with the relevant waste management authority.

5.2. Reviewing and updating information on labels

From time to time, the hazard classification of a hazardous chemical may change, for example where new information becomes available. Where the hazard classification of a hazardous chemical changes, the label must be reviewed and, if necessary, revised to reflect any required changes.

Importers, manufacturers and suppliers should review any new or significant information in relation to any hazardous chemicals they import, manufacture or supply. A review of the literature and other relevant sources of information should be undertaken on a regular basis.

It is good practice to review the label information of a hazardous chemical at the same time as the SDS is updated. SDSs are updated:

- when any new information about the hazardous chemical is known or received to ensure the SDS contains correct, current information
- at least once every five years.

If you have a duty to label a workplace hazardous chemical, then you must ensure that the label contains correct information at the time it is affixed to the container of the hazardous chemical.

Appendix A—Glossary

Term	Description
ADG Code	The Australian Code for the Transport of Dangerous Goods by Road and Rail, seventh edition, approved by the National Transport Commission, as amended from time to time. The ADG Code is accessible on the website of the National Transport Commission.
Article	A manufactured item, other than a fluid or particle, that is formed into a particular shape or design during manufacture and has hazard properties and a function that are wholly or partly dependent on the shape or design.
Chemical identity	A name, in accordance with the nomenclature systems of the International Union of Pure and Applied Chemistry or the Chemical Abstracts Service, or a technical name, that gives a chemical a unique identity.
Class (of dangerous goods)	a number in a class of dangerous goods are assigned in the ADG Code.
Class label	A pictogram described in the ADG Code for a class, or division of a class, of dangerous goods.
Consumer product	 A thing that: is packed or repacked primarily for use by a household consumer or for use in an office if the thing is packed or repacked primarily for use by a household consumer—is packed in the way and quantity in which it is intended to be used by a household consumer if the thing is packed or repacked primarily for use in an office—is packed in the way and quantity in which it is intended to be used by a household consumer
Decant	To transfer a chemical from a correctly labelled container to another container within a workplace. Decant does not include rebottling or repacking a chemical for supply to another workplace.
Division (of dangerous goods)	A number, in a class of dangerous goods, to which the dangerous goods are assigned in the ADG Code.
Duty holder	Any person who owes a work health and safety duty under the WHS Act including a person conducting a business or undertaking, a designer, manufacturer, importer, supplier, installer of products or plant used at work (upstream duty holder), officer or a worker.
Exposure standard	An exposure standard published by Safe Work Australia in the Workplace Exposure Standards for Airborne Contaminants.

Term	Description
Generic name	A name applied to a group of chemicals having similar structures and properties.
Genuine research	Systematic investigative or experimental activities that are carried out for either acquiring new knowledge (whether or not the knowledge will have a specific practical application) or creating new or improved materials, products, devices, processes or services.
GHS	The Globally Harmonized System of Classification and Labelling of Chemicals, 7th revised edition, published by the UNECE.
Hazard	A situation or thing that has the potential to harm a person. Hazards at work may include: noisy machinery, a moving forklift, chemicals, electricity, working at heights, a repetitive job, bullying and violence at the workplace.
Hazard category	A division of criteria within a hazard class in the GHS.
Hazard class	The nature of a physical, health or environmental hazard under the GHS, including a class of dangerous goods.
Hazardous chemical	A substance, mixture or article that satisfies the criteria for any one or more hazard classes in the GHS (including a classification referred to in Schedule 6 of the WHS Regulation), unless the only hazard class or classes for which the substance, mixture or article satisfies the criteria are any one or more of the following:
	 acute toxicity—oral—category 5 acute toxicity—dermal—category 5 acute toxicity—inhalation—category 5 skin corrosion/irritation—category 3 aspiration hazard—category 2 flammable gas—category 2 acute hazard to the aquatic environment—category 1, 2 or 3 chronic hazard to the aquatic environment—category 1, 2, 3 or 4 hazardous to the ozone layer.
	Note: The Schedule 6 tables replace some tables in the GHS.
Hazardous ingredient	An ingredient of a mixture which is, in its pure form, a hazardous chemical.
Hazard pictogram	A graphical composition, including a symbol plus other graphical elements, that is assigned in the GHS to a hazard class or hazard category.
Hazard statement	A statement assigned in the GHS to a hazard class or hazard category describing the nature of the hazards of a hazardous chemical including, if appropriate, the degree of hazard.

Term	Description
Health and safety committee	A consultative body established under the WHS Act. The committee's functions include facilitating cooperation between workers and the person conducting a business or undertaking to ensure workers' health and safety at work, and assisting to develop work health and safety standards, rules and procedures for the workplace.
Health and safety representative	A worker who has been elected by their work group under the WHS Act to represent them on health and safety matters.
Import	Bring into the jurisdiction from outside Australia.
Importer (of a hazardous chemical)	A person who conducts a business or undertaking that imports a substance that is a hazardous chemical that is to be used, or could reasonably be expected to be used, at a workplace.
Ingredient	Any component of a mixture.
In transit	 A thing is <i>in transit</i> if the thing: is supplied to, or stored at, a workplace in containers that are not opened at the workplace is not used at the workplace is kept at the workplace for not more than five consecutive days.
Label element	A type of information used on a label. For example: a pictogram, signal word, hazard statement.
Laboratory	A building or room equipped for analysis, genuine research or practical teaching, and which is not used for production purposes.
Manufacture (of a hazardous chemical)	The activities of packing, repacking, formulating, blending, mixing, making, remaking and synthesising of the chemical.
Manufacturer (of a hazardous chemical)	A person who conducts a business or undertaking that manufactures a substance that is a hazardous chemical that is to be used, or could reasonably be expected to be used, at a workplace.
Мау	'May' indicates an optional course of action.
Mixture	A combination of or a solution composed of two or more substances that do not react with each other.
Must	'Must' indicates a legal requirement exists that must be complied with.
Officer	An officer under the WHS Act includes:an officer under section 9 of the Corporations Act 2001 (Cth)

Term	Description
	an officer of the Crown within the meaning of section 247 of the WHS Act
	• an officer of a public authority within the meaning of section 252 of the WHS Act.
	A partner in a partnership or an elected member of a local authority is not an officer while acting in that capacity.
Person conducting a	PCBU is an umbrella concept which intends to capture all types of working arrangements or relationships.
business or undertaking	A PCBU includes a:
(PCBU)	 company unincorporated body or association sole trader or self-employed person.
	Individuals who are in a partnership that is conducting a business will individually and collectively be a PCBU.
	A volunteer association (defined under the WHS Act, see below) or elected members of a local authority will not be a PCBU.
Poisons Standard	The Standard for the Uniform Scheduling of Medicines and Poisons November 2016 (SUSMP), published by the Commonwealth as in force or remade from time to time.
Precautionary statement	A phrase prescribed by the GHS that describes recommended measures to be taken to prevent or minimise the adverse effects of exposure to a hazardous chemical or the improper handling of a hazardous chemical.
Product identifier	The name or number used to identify a product on a label and in an SDS.
Proper shipping name	A proper shipping name under the ADG Code.
Research chemical	A substance or mixture that is manufactured in a laboratory for genuine research and is not for use or supply for a purpose other than analysis or genuine research.
Risk	The possibility harm (death, injury or illness) might occur when exposed to a hazard.
Should	'Should' indicates a recommended course of action.
Safety data sheet (SDS)	A document that describes the identity, properties (chemical and physical properties and health hazard and environmental hazard information), uses, precautions for use, safe handling procedures and safe disposal procedures of a hazardous chemical.

Term	Description
Signal Word	The word Danger or Warning used on a label to indicate to a label reader the relative severity level of a hazard, and to alert the reader to a potential hazard, as classified under the GHS.
Substance	A chemical element or compound in its natural state or obtained or generated by a process:
	 including any additive necessary to preserve the stability of the element or compound and any impurities deriving from the process but excluding any solvent that may be separated without affecting the stability of the element or compound, or changing its composition.
Supply	Selling or transferring ownership or responsibility (for a chemical).
Technical name	A name that is:
	 ordinarily used in commerce, regulations and codes to identify a substance or mixture, other than an International Union of Pure and Applied Chemistry or Chemical Abstracts Service name recognised by the scientific community.
Transfer	The pumping, dispensing or decanting from one container into another or from one place to another.
United Nations (UN) Number	A number assigned to dangerous goods by the United Nations Subcommittee of Experts on the Transport of Dangerous Goods. ³
Volunteer association	A group of volunteers working together for one or more community purposes where none of the volunteers, whether alone or jointly with any other volunteers, employs any person to carry out work for the volunteer association.
Work group	A group of workers established to facilitate the representation of workers by one or more health and safety representatives. A work group may be all workers at a workplace but it may also be appropriate to split a workplace into multiple work groups where workers share similar work conditions or are exposed to similar risks and hazards. For example all workers on night shift.
Worker	Any person who carries out work for a person conducting a business or undertaking, including work as an employee, contractor or subcontractor (or their employee), self-employed person, outworker, apprentice or trainee, work experience student, employee of a labour hire company placed with a 'host employer' or a volunteer.
Workplace	Any place where work is carried out for a business or undertaking and includes any place where a worker goes, or is likely to be, while

³ UN Numbers are published in the UN Recommendations on the Transport of Dangerous Goods—Model Regulation, and in the ADG Code.

Term	Description
	at work. This may include offices, factories, shops, construction sites, vehicles, ships, aircraft or other mobile structures on land or water.

Appendix B—Checklist for preparing a label

The following table lists the steps that are recommended for the preparation of a label for a hazardous chemical. The information is intended for use as a quick reference guide. It may not apply to all situations. The relevant sections of this Code should be referred to for full details.

Much of the information required on the label of a hazardous chemical is also included in the chemical's safety data sheet (SDS). For example, the product identifier on the label must be consistent with the product identifier used in the SDS. If an SDS is available for the hazardous chemical it can be used as the basis for much of the label information.

Step Number	Step	Comments
1	Select the suitable product identifier.	Refer to section 2.2 of this Code.
2	Determine which ingredients require disclosure.	Refer to <u>section 2.3</u> of this Code for ingredient disclosure requirements.
3	Select the label elements which apply to the hazard categories, in accordance with correct hazard classification.	Label elements applicable to all hazard categories are tabulated in <u>Appendix D</u> .
4	Combine all applicable elements, and then determine which elements may be omitted from the label to avoid duplication or redundancy.	Refer to <u>Appendix E</u> for precedence rules and hierarchy of elements.
5	Determine which label elements may be omitted where a special labelling situation may apply.	Refer to <u>Chapter 3</u> .
6	Determine whether other relevant health and safety information may be required.	Particularly important for hazard endpoints not covered by the GHS but where there are health and safety concerns.
7	Select the appropriate supplier details to be included.	Other information, for example web address or emergency contact phone number, may be included.
8	Determine whether an expiry date is required.	Expiry date is required if degradation over time could change the hazard classification. For example, if a highly toxic impurity is formed.
9	Identify any other relevant information that may be required.	For example, reference to SDS or product use information.

Table 2 Labelling checklist

Step Number	Step	Comments
10	Design the label layout and grouping of information.	Refer to <u>Chapter 4</u> .

Appendix C—Guide for selecting generic names

This appendix describes:

- a procedure for naming hazardous chemicals
- the division of substances into families.

Section 2.3 of this Code explains when generic names may be used.

The families of substances are defined in the following manner:

inorganic or organic substances whose properties are identified by having a common chemical element as their chief characteristic. The family name is derived from the name of the chemical element. These families are identified in <u>Table 6</u> below by the atomic number of the chemical element (Family No. 001 to 103)

organic substances whose properties are identified by having a common functional group as their chief characteristic.

- the family name is derived from the functional group name
- these families are identified by the number convention found in <u>Table 6</u> below (Family No. 601 to 650).

Sub-families bringing together substances with a common specific character have been added in certain cases.

Establishing the generic name

General principles

In selecting a generic name, the most specific generic name must be chosen. The following approach should be adopted:

- identify the functional groups and chemical elements present in the molecule
- determine the most important functional groups and chemical elements that contribute to its properties.

The identified functional groups and elements taken into account are the names of the families and sub-families set out in <u>Table 6</u> below in the form of a (non-restrictive) list.

Practical application

After having conducted a search to see if the substance belongs to one or more families or sub-families on the list in <u>Table 6</u> below, the generic name can be established in the following way:

If the name of a family or sub-family is sufficient to characterise the chemical elements or important functional groups, this name will be chosen as the generic name. Table 3 shows some examples.

Name	Family Sub-family	Generic name
1,4-dihydoxybenzene	604: Phenols and derivatives	Phenol derivative
Butanols	603: Alcohols and derivatives Aliphatic alcohols	Aliphatic alcohol
2-isopropoxyethanol	603: Alcohols and derivatives Glycolethers	Glycolether

Table 3 Family or sub-family name sufficient to establish generic name

Name	Family Sub-family	Generic name
Methacrylate	607: Organic acids and derivatives Methacrylate	Methacrylate

If the name of a family or sub-family is not sufficient to characterise the chemical elements of important functional groups, the generic name should be a combination of the corresponding different family or sub-family names. Table 4 shows some examples.

Table 4 Family and sub-family names combined to establish generic name

Name	Family sub-family	Generic name
Lead hexafluorosilicate	009: Fluorine compounds Inorganic fluorides 082: Lead compounds	Inorganic lead fluoride
Chlorobenzene	602: Halogenated hydrocarbons Halogenated aromatic hydrocarbons 017: Chlorine compounds	Chlorinated aromatic hydrocarbon
2,3,6- Trichlorophenylacetic acid	607: Organic acids and derivatives Halogenated aromatic acids 017: Chlorine compounds	Chlorinated aromatic acid
1-Chloro-1- nitropropane	610: Chloronitrated compounds 601: Hydrocarbons Aliphatic hydrocarbons	Chloronitrated aliphatic hydrocarbon
Tetrapropyl dithiopyrophosphate	015: Phosphorus compounds Phosphoric esters 016: Sulphur compounds	Thiophosphoric ester

Note: In the case of certain elements, notably metals, the name of the family or sub-family may be indicated by the words 'organic' or 'inorganic'. Table 5 shows some examples.

Table 5 Family or sub-family name indicated by 'organic' or 'inorganic' to establish generic name

Name	Family sub-family	Generic name
Dimercury dichloride	080: Mercury compounds	Inorganic mercury compound

Name	Family sub-family	Generic name
Barium acetate	056: Barium compounds	Organic barium compound
Ethyl nitrite	007: Nitrogen compounds Nitrites	Organic nitrite
Sodium hydrosulphite	016: Sulphur compounds	Inorganic sulphur compound

Table 6 Division of substances into families and sub-families

Family no.	Families sub-families
001	Hydrogen compounds
	Hydrides
003	Lithium compounds
004	Beryllium compounds
005	Boron compounds
	Boranes Borates
006	Carbon compounds
	Carbamates Inorganic carbon compounds Salts of hydrogen cyanide Urea and derivatives
007	Nitrogen compounds
	Quaternary ammonium compounds Acid nitrogen compounds Nitrates Nitrites
008	Oxygen compounds
009	Fluorine compounds
	Inorganic fluorides
011	Sodium compounds

Family no.	Families
	sub-families
012	Magnesium compounds
	Organometallic magnesium derivatives
013	Aluminium compounds
	Organometallic aluminium derivatives
014	Silicon compounds
	Silicones
	Silicates
015	Phosphorus compounds
	Acid phosphorus compounds
	Phosphonium compounds Phosphoric esters
	Phosphates
	Phosphites
	Phosphoramides and derivatives
016	Sulphur compounds
	Acid sulphur compounds
	Mercaptans
	Sulphates
	Sulphites
017	Chlorine compounds
	Chlorates
	Perchlorates
018	Argon compounds
019	Potassium compounds
020	Calcium compounds
021	Saandium compoundo
021	Scandium compounds
022	Titanium compounds
023	Vanadium compounds
024	Chromium compounds
	Chromium VI compounds

Family no.	Families
	sub-families
025	Manganese compounds
026	Iron compounds
027	Cobalt compounds
028	Nickel compounds
029	Copper compounds
030	Zinc compounds Organometallic zinc derivatives
031	Gallium compounds
032	Germanium compounds
033	Arsenic compounds
034	Selenium compounds
035	Bromine compounds
036	Krypton compounds
037	Rubidium compounds
038	Strontium compounds
039	Yttrium compounds
040	Zirconium compounds
041	Niobium compounds
042	Molybdenum compounds
043	Technetium compounds
044	Ruthenium compounds
045	Rhodium compounds
046	Palladium compounds

Family no.	Families
	sub-families
047	Silver compounds
048	Cadmium compounds
049	Indium compounds
050	Tin compounds
	Organometallic tin derivatives
051	Antimony compounds
052	Tellurium compounds
053	lodine compounds
054	Xenon compounds
055	Caesium compounds
056	Barium compounds
057	Lanthanum
058	Cerium compounds
059	Praseodymium compounds
060	Neodymium compounds
061	Promethium compounds
062	Samarium compounds
063	Europium compounds
064	Gadolinium compounds
065	Terbium compounds
066	Dysprosium compounds
067	Holmium compounds
068	Erbium compounds

Family no.	Families sub-families
069	Thulium compounds
070	Ytterbium compounds
071	Lutetium compounds
072	Hafnium compounds
073	Tantalum compounds
074	Tungsten compounds
075	Rhenium compounds
076	Osmium compounds
077	Iridium compounds
078	Platinum compounds
079	Gold compounds
080	Mercury compounds Organometallic mercury derivatives
081	Thallium compounds
082	Lead compounds Organometallic lead derivatives
083	Bismuth compounds
084	Polonium compounds
085	Astatine compounds
086	Radon compounds
087	Francium compounds
088	Radium compounds
089	Actinium compounds

Family no.	Families sub-families
090	Thorium compounds
091	Protactinium compounds
092	Uranium compounds
093	Neptunium compounds
094	Plutonium compounds
095	Americium compounds
096	Curium compounds
097	Berkelium compounds
098	Californium compounds
099	Einsteinium compounds
100	Fermium compounds
101	Mendelevium compounds
102	Nobelium compounds
103	Lawrencium compounds
601	Hydrocarbons
	Aliphatic hydrocarbons Aromatic hydrocarbons Alicyclic hydrocarbons Polycyclic aromatic hydrocarbons (PAH)
602	Halogenated hydrocarbons*
	Halogenated aliphatic hydrocarbons* Halogenated aromatic hydrocarbons* Halogenated alicyclic hydrocarbons*
	* Specify according to family corresponding to halogen.

Family no.	Families
	sub-families
603	Alcohols and derivatives
	Aliphatic alcohols
	Aromatic alcohols
	Alicyclic alcohols
	Epoxy derivatives Ethers
	Glycolethers
	Glycols and polyols
604	Phenols and derivatives
	Halogenated phenol derivatives*
	* Specify according to the family corresponding to halogen.
605	Aldehydes and derivatives
	Aliphatic aldehydes
	Aromatic aldehydes
	Alicyclic aldehydes Aliphatic acetals
	Aromatic acetals
	Alicyclic acetals
606	Ketones and derivatives
	Aliphatic Ketones
	Aromatic Ketones*
	Alicyclic Ketones
	* Quinones included

Family no.	Families
	sub-families
607	Organic acids and derivatives Aliphatic acids Halogenated aliphatic acids* Aromatic acids
	Halogenated aromatic acids*
	Alicyclic acids Halogenated alicyclic acids* Aliphatic acid anhydrides Halogenated aliphatic acid anhydrides* Aromatic acid anhydrides Halogenated aromatic acid anhydrides* Alicyclic acid anhydrides Halogenated alicyclic acid anhydrides* Salts of aliphatic acid Salts of halogenated aliphatic acid* Salts of halogenated aliphatic acid* Salts of alogenated aromatic acid* Salts of alicyclic acid Salts of halogenated alicyclic acid* Esters of aliphatic acid Esters of halogenated alicyclic acid* Esters of alogenated alicyclic acid* Esters of alogenated alicyclic acid* Esters of alogenated aloculic acid* Esters of aloculic acid Esters of halogenated aloculic acid* Esters of aloculic acid Esters of aloculic acid
608	Nitriles and derivatives
609	Nitro compounds
610	Chloronitrated compounds
611	Azoxy and azo compounds
612	Amine compounds Aliphatic amines and derivatives Alicyclic amines and derivatives Aromatic amines and derivatives Aniline and derivatives Benzidine and derivatives

Family no.	Families
	sub-families
613	Heterocyclic bases and derivatives
	Benzimidazole and derivatives Imidazol and derivatives
	Pyrethrinoids
	Quinoline and derivatives Triazine and derivatives Triazole and derivatives
614	Glycosides and alkaloids
	Alkaloid and derivatives Glycosides and derivatives
615	Cyanates and isocyanates
	Cyanates Isocyanates
616	Amides and derivatives
	Acetamide and derivatives Anilides
617	Organic Peroxides
650	Various substances
	Do not use this family. Instead, use the families or sub-families mentioned above.

Appendix D—Application of label elements

This appendix is intended to provide guidance for the application of the appropriate signal word, hazard pictograms, hazard statements and precautionary statements to a label. The tables (<u>section D4</u>) specify the signal word, hazard pictograms, hazard statements, precautionary statements that apply to each hazard class and category.

D1. Structure of hazard statement text

All of the hazard statement text that appears in bold in the tables (<u>section D3</u>) should appear on the label, except as otherwise specified.

All of the information that appears in italics should appear as part of the hazard statement, where applicable.

The hazard statement codes shown in the tables are intended to be used for reference purposes only. They are not part of the hazard statement text and should not be used on a label.

D2. Structure of precautionary statement text

There are five types of precautionary statement: **general**, **prevention**, **response** (in case of accidental spillage or exposure, emergency response and first aid), **storage** and **disposal**.

All of the precautionary statement text that appears in bold in the tables (<u>section D3</u>) should appear on the label, except as otherwise specified.

To provide flexibility in the application of precautionary phrases, a combination of statements may be used to save label space and improve the readability of phrases. A combination of phrases can also be useful for different types of hazard where the precautionary behaviour is similar.

When a forward-slash or diagonal mark [/] appears in a precautionary statement text, it indicates that a choice has to be made between the phrases they separate

When an ellipsis (three full stops) [...] appears in a precautionary statement text, it indicates that all applicable conditions are not listed.

When text in the precautionary statement text appears in italics, this indicates that specific conditions apply to the use or allocation of the precautionary statement. This may relate to conditions attaching to either the general use of a precautionary statement or its use for a particular hazard class and/or hazard category. The text in italics is not intended to be present on a label.

The precautionary statements included in the following tables cover general emergency response and first-aid information. For some specific chemicals, supplementary first aid, treatment measures or specific antidotes or cleansing materials may be required. Poisons Centres and/or medical practitioners or specialist advice should be sought in such situations and this direction included on labels where appropriate.

The precautionary statement codes that are used in the tables are intended to be used for reference purposes only. They are not part of the precautionary statement text and should not be used on a label.

Examples of precautionary statements

Precautionary statement formed from a combination of phrases:

'Keep away from heat, sparks and open flame and store in a cool well ventilated place'.

Precautionary Statement that Contains a Forward-Slash [/]:

P280 'Wear protective gloves/protective clothing/eye protection/face protection', could read: 'Wear eye protection' where the hazard classification does not warrant the additional personal protective equipment.

Precautionary Statement that Contains Three Full Stops [...]:

P241 'Use explosion-proof electrical/ventilating/lighting/.../equipment', the use of '...' indicates that other equipment may need to be specified.

Precautionary Statement that Contains Text in Italics

P241 'Use explosion-proof electrical/ventilating/lighting/.../ equipment', only applies for flammable solids 'if dust clouds can occur'.

General precautionary statements

General precautionary statements are not aligned with any particular hazard category and, according to the GHS principles, these statements are required for consumer products only. Manufacturers of hazardous chemicals may choose to include these on workplace labels, particularly where it is foreseeable that the chemical may be used in a non-workplace situation. The general precautionary statements are:

- P101 If medical advice is needed, have product container or label at hand
- P102 Keep out of reach of children
- P103 Read label before use.

D3. Tables of label elements from the GHS

The tables below provide the following information for each hazard class and hazard category of the GHS:

- hazard category
- the assigned signal word
- the assigned hazard statement and code
- the assigned GHS symbol
- the assigned precautionary statements, by precautionary statement type and code.

Hazard category	Signal word	Hazard statement	Symbol
Unstable explosive	Danger	H200 Unstable explosive	
			Exploding bomb
Precautionary stat	ements		
Prevention	Response	Storage	Disposal

	-		-
P201	P372	P401	P501
Obtain special instructions before	Explosion risk in case of fire.	Store	Dispose of contents/container to
use.	P373	local/regional/	in accordance with
P202	DO NOT fight fire when	national/international	local/regional/
Do not handle until all	fire reaches explosives.	regulations (to be specified).	national/international regulations (to be
safety precautions have been read and	P380		specified).
understood.	Evacuate area.		
P281			
Use personal protective equipment as required.			

Hazard category	Signal word	Hazard statement	Symbol
Division 1.1	Danger	H201 Explosive; mass explosion hazard	
Division 1.2	Danger	H202 Explosive; severe projection hazard	
Division 1.3	Danger	H203 Explosive; fire, blast or projection hazard	Exploding bomb

Prevention	Response	Storage	Disposal
P210	P370 + P380	P401	P501
Keep away from heat/ sparks/ open flames/ hot surfaces—No smoking.	In case of fire: evacuate area. P372	Store in accordance with local/ regional/ national/ international regulations (to be specified).	Dispose of contents/ container to in accordance with
Manufacturer/supplier or the competent authority	Explosion risk in case of fire.		local/ regional/ national/ international regulations (to be specified).
to specify applicable ignition source(s).	P373 DO NOT fight fire when		
P230 Keep wetted with	fire reaches explosives.		
Manufacturer/ supplier or the competent authority to specify appropriate material.			
if drying out increases explosion hazard, except as needed for manufacturing or operating processes (e.g. nitrocellulose).			
P240			
Ground/bond container and receiving equipment.			
if the explosive is electrostatically sensitive.			
P250			
Do not subject to grinding/ shock// friction.			
Manufacturer/supplier or the competent authority to specify applicable rough handling.			
P280			
Wear face protection.			
Manufacturer/supplier or the competent authority to specify type of equipment.			

instructions before

Do not handle until all

safety precautions have been read and

protective equipment

understood.

Use personal

as required.

use.

P202

P281

of fire.

DO NOT fight fire when

fire reaches explosives.

P373

P380

Evacuate area.

Hazard category	Signal word Haza	rd statement	Symbol
Unstable explosives	Danger H200	Unstable explosive	
			Exploding bomb
	tements Response	Storage	Disposal
Precautionary sta Prevention P201		Storage P401	Disposal P501

... in accordance with

national/international

regulations (to be

local/regional/

specified).

contents/container to...

...in accordance with

national/international

regulations (to be

local/regional/

specified).

Hazard category	Signal word	Hazard statement	Symbol
Division 1.1	Danger	H201 Explosive; mass explosion hazard	
Division 1.2	Danger	H202 Explosive; severe projection hazard	
Division 1.3	Danger	H203 Explosive; fire, blast or projection hazard	Exploding bomb

Precautionary statements

Prevention	Response	Storage	Disposal
P210	P370 + P380	P401	P501
Keep away from heat/ sparks/ open flames/ hot surfaces. – No smoking.	In case of fire: evacuate area.	Store	Dispose of contents/ container to
	P372	local/ regional/ national/ international regulations	in accordance with local/ regional/ national/
Manufacturer/supplier or the competent authority to specify applicable ignition source(s).	Explosion risk in case of fire.	(to be specified). in	international regulations (to be specified).
	P373		
P230	DO NOT fight fire when fire reaches explosives.		
Keep wetted with			
Manufacturer/ supplier or the competent authority to specify appropriate material.			
if drying out increases explosion hazard, except as needed for manufacturing or operating processes (e.g. nitrocellulose).			
P240			
Ground/bond container and receiving equipment.			
if the explosive is electrostatically sensitive.			
P250			
Do not subject to grinding/ shock// friction.			
Manufacturer/supplier or the competent authority to specify applicable rough handling.			
P280			
Wear face protection.			
Manufacturer/supplier or the competent authority to specify type of equipment.			

Labelling of workplace hazardous chemicals Code of Practice 2021

Hazard category	Signal word	Hazard statement	Symbol
Division 1.4	Warning	H204 Fire or projection hazard	
			Exploding bomb

Prevention	Response	Storage	Disposal
P210	P370 + P380	P401	P501
Keep away from heat/ sparks/ open flames/ hot surfaces No smoking.	In case of fire: Evacuate area. P372	Store in accordance with local/ regional/ national/	Dispose of contents/container to
Manufacturer/supplier or the competent authority to specify applicable ignition source(s).	Explosion risk in case of fire. -except if explosives	international regulations (to be specified).	in accordance with local/ regional/ national/ international regulations (to be specified).
P240	are 1.4S		· · · /
Ground/bond container and receiving equipment.	AMMUNITION AND COMPONENTS THEREOF.		
-if the explosive is	P373		
electrostatically sensitive. P250	DO NOT fight fire when fire reaches explosives.		
Do not subject to grinding/shock//friction.	P374		
Manufacturer/supplier or the competent authority to specify applicable rough handling.	Fight fire with normal precautions from a reasonable distance. -if explosives are 1.4S		
P280	AMMUNITION AND COMPONENTS		
Wear face protection.	THEREOF.		
Manufacturer/supplier or competent authority to specify type of equipment.			

Hazard category Signal word Hazard statement Symbol*

Division 1.5

Danger

H205 May mass explode in fire



Precautionary statements

Prevention	Response	Storage	Disposal	
P210	P370 + P380	P401	P501	
Keep away from heat/ sparks/ open flames/	In case of fire: Evacuate area.	Store	Dispose of contents/container to	
hot surfaces No smoking.	P372	local/ regional/ national/ international regulations (to be specified).		
Manufacturer/supplier or the competent authority	Explosion risk in case of fire.		in accordance with local/ regional/ national/ international regulations	
to specify applicable ignition source(s).	P373		(to be specified).	
P230	DO NOT fight fire when fire reaches explosives.			
Keep wetted with				
Manufacturer/supplier or the competent authority to specify appropriate material.				
-if drying out increases explosion hazard, except as needed for manufacturing or operating processes (e.g. nitrocellulose).				
P240				
Ground/ bond container and receiving equipment				
-if the explosive is electrostatically sensitive.				
P250				
Do not subject to grinding/ shock// friction.				
Manufacturer/supplier or the competent authority to specify applicable rough handling.				
P280				
Wear face protection.				
Manufacturer/supplier or competent authority to specify type of equipment.				

*Note: This symbol is according to the ADG Code for the transport of dangerous goods

Hazard category	Signal word	Hazard statement	Symbol*
Division 1.6	No signal word	No hazard statement	1.6 EVELOSIVE
Precautionary s	statements		

Prevention	Response	Storage	Disposal
No precautionary statements	No precautionary statements	No precautionary statements	No precautionary statements

*Note: Symbol for Explosives Division 1.6 is the symbol used for the transport of dangerous goods

Hazard category	Signal word	Hazard stateme	ent	Symbol
1	Danger	H220 Extremely	y flammable gas	
				Flame
recautionary s		oonse	Storage	Disposal
revention	Nest		otorage	Disposa
P210	P377		P403	
Keep away from neat/sparks/open lames/hot surfac No smoking.	es Do n unles	ing gas fire: ot extinguish, ss leak can be ped safely.	Store in well-ventilated place.	
Manufacturer/supp competent authority	lier or Dage	-		
specify applicable gnition source(s).	Elim	inate all ignition ces if safe to do		
lammable aero	osols			
Hazard category	Signal word	Hazard stateme	ent	Symbol
1	Danger	H222 Extremely	y flammable aerosol	
2	Warning	H223 Flammab	le aerosol	0
				Flame
recautionary s	statements			
Prevention	Resp	onse	Storage	Disposal
	Resp	oonse	Storage P410 + P412	Disposal
P210 Keep away from h sparks/ open flam not surfacesNo	neat/ nes/	oonse		Disposal
P210 Keep away from h sparks/ open flam not surfacesNo smoking. Manufacturer/ supp he competent auth o specify applicabl	neat/ nes/ olier or nority le	oonse	P410 + P412 Protect from sunlight. Do not expose to temperatures	Disposal
P210 Keep away from h sparks/ open flam not surfacesNo smoking. Manufacturer/ supp he competent auth o specify applicabl gnition sources(s).	neat/ nes/ olier or nority le	bonse	P410 + P412 Protect from sunlight. Do not expose to temperatures	Disposal
P210 Keep away from h sparks/ open flam not surfacesNo smoking. Manufacturer/ supp he competent auth o specify applicabl gnition sources(s). P211 Do not spray on a open flame or oth	neat/ nes/ blier or nority le	bonse	P410 + P412 Protect from sunlight. Do not expose to temperatures	Disposal
Prevention P210 Keep away from h sparks/ open flam hot surfacesNo smoking. Manufacturer/ supplicable to specify applicable ignition sources(s). P211 Do not spray on a open flame or oth ignition source. P251	neat/ nes/ blier or nority le	bonse	P410 + P412 Protect from sunlight. Do not expose to temperatures	Disposal

Hazard category	Signal word	Hazard stateme	nt	Symbol
1	Danger	H270 May cause	e or intensify fire; oxidiser	\diamond
				Flame over circle
Precautionary s	tatements			
Prevention	Respo	onse	Storage	Disposal
P220	P370	+ P376	P403	
Keep/ Store away clothing//combu materials.		e of fire: Stop safe to do so.	Store in well-ventilated place.	
Manufacturer/ su or the competent authority to specify incompatible mater	other			
P244				
Keep reduction va free from grease a oil.				

Gases under pressure

Hazard category	Signal word	Hazard statement	Symbol
Compressed gas	Warning	H280 Contains gas under pressure; may explode if	
Liquefied gas	Warning	heated	Gas
Dissolved gas	Warning	H280 Contains gas under pressure; may explode if heated	cylinder
		H280 Contains gas under pressure; may explode if heated	

Precautionary statements

Prevention	Response	Storage	Disposal	
		P410 + P403		
		Protect from sunlight. Store i well-ventilated p		

Gases under pressure

Hazard category	Signal word	Hazard statement	Symbol
Refrigerated liquefied gas	Warning	H281 Contains refrigerated gas; may cause cryogenic burns or injury	Gas cylinder

Prevention	Response	Storage	Disposal
P282	P336	P403	
Wear cold insulating gloves/face shield/eye protection.	Thaw frosted parts with lukewarm water. Do not rub affected area.	Store in well-ventilated place.	
	P315		
	Get immediate medical advice/attention		

Flammable liquids

Hazard category	Signal word	Hazard statement	Symbol
1	Danger	H224 Extremely flammable liquid and vapour	Jahr.
2	Danger	H225 Highly flammable liquid and vapour	
3	Warning	H226 Flammable liquid and vapour	Flame

Prevention	Response	Storage	Disposal
P210	P303 + P361 + P353	P403 + P235	P501
Keep away from heat/ sparks/ open flames/hot surfaces. – No smoking.	IF ON SKIN (or hair): Remove/ Take off immediately all	Store in a well- ventilated	Dispose of contents/container to
Manufacturer/ supplier or the competent authority to specify applicable ignition	contaminated clothing. Rinse skin with water/ shower.	place. Keep cool.	regional/ national/ international regulations (to be specified).
source(s).	P370 + P378		
P233 Keep container tightly	In case of fire: Use for extinction.		
closed.	Manufacturer/ supplier or		
P240	the competent authority to specify appropriate media.		
Ground/Bond container and receiving equipment	-if water increases risk.		
-if electrostatically sensitive material is for reloading. -if product is volatile so as to generate hazardous atmosphere.			
P241			
Use explosion-proof electrical/ ventilating/ lighting// equipment.			
Manufacturer/ supplier or the competent authority to specify other equipment.			
P242			
Use only non-sparking tools.			
P243			
Take precautionary measures against static discharge.			
P280			
Wear protective gloves/ eye protection/ face protection			
Manufacturer/ supplier or the competent authority to specify type of equipment.			

Hazard category	Signal wo	rd Hazard staten	nent	Symbol
4	Warning	H227 Combus	tible liquid	No symbol
Precautionary st	atements			
Prevention	Resp	oonse	Storage	Disposal
P210	P370	+ P378	P403 + P235	P501
Keep away from fla		se of fire: Use xtinction.	Store in a well- ventilated place. Keep cool.	Dispose of contents/ container to
smoking. P280		anufacturer/ supplier e competent		in accordance with local, regional/ national/ international regulations (to be specified).
Wear protective glo eye protection/ fac	oves/ annro	prity to specify priate media.		
protection		f water increases		
Manufacturer/ supplier or the competent authority to specify type of equipment.		risk.		

Flammable solids

Hazard category	Signal word	Hazard statement	Symbol
1 2	Danger Warning	H228 Flammable solid H228 Flammable solid	
			Flame

Prevention	Response	Storage	Disposal
P210	P370 + P378		
Keep away from heat/ sparks/ open flames/ hot surfaces No smoking.	In case of fire: Use for extinction Manufacturer/supplier or the competent		
Manufacturer/supplier or the competent authority to specify applicable ignition source(s).	authority to specify appropriate media. <i>if water increases</i> <i>risk.</i>		
P240			
Ground/ Bond container and receiving equipment.			
-if electrostatically sensitive material is for reloading.			
P241			
Use explosion-proof electrical/ ventilating/ lighting/ / equipment.			
Manufacturer/ supplier or the competent authority to specify other equipment.			
-if dust clouds can occur.			
P280			
Wear protective gloves/ eye protection/face protection			
Manufacturer/ supplier or the competent authority to specify type of equipment.			

Self-reactive substances and mixtures

Hazard category	Signal word	Hazard statem	nent	Symbol			
Туре А І	Danger H240 Heating		Danger H240 Heating may cause an explosion		may cause an explosion		
Precautionary state	ements			Exploding bomb			
Prevention	Response	9	Storage	Disposal			
P210	P370 + P3	378	P403 + P235	P501			
Keep away from heat/ sparks/ open flames/hot surfaces No smoking.	for extinction s Manufacturer/ sup or the competent		Store in a well- ventilated place. Keep cool. P411	Dispose of contents/ container to in accordance with local/ regional/ national/			
Manufacturer/ supplier the competent authority to specify applicable ignition source(s).	appropriat		Store at temperatures not exceeding °C/°F.	international regulations (to be specified).			
P220	P370 + P3	380 + P375	Manufacturer/ supplier				
Keep/Store away from clothing// combustible materials	Evacuate fire remo	area. Fight tely due to the	or the competent authority to specify temperature.				
	risk of ex	plosion.	P420				
Manufacturer/supplie or the competent authority to specify othe incompatible materials.			Store away from other materials.				
P234							

Keep only in original container.

Wear protective gloves/ eye protection/ face protection.

Manufacturer/ supplier or the competent authority to specify type of equipment.

P280

Self-reactive substances and mixtures Hazard category Signal word Hazard statement Symbol Type B Danger H241 Heating may cause a fire or explosion Exploding bomb, and

Flame

Precautionary statements

Prevention	Response	Storage	Disposal
P210	P370 + P378	P403 + P235	P501
Keep away from heat/ sparks/ open	In case of fire: Use for extinction.	Store in a well- ventilated place. Keep	Dispose of contents/container to
flames/hot surfaces No smoking.	Manufacturer/ supplier		in accordance with
Manufacturer/ supplier or	or the competent authority to specify	P411	local/ regional/ national/ international regulations
the competent authority to specify applicable ignition source(s).	appropriate media.	Store at temperatures	(to be specified).
		°C/°F.	
P220	P370 + P380 + P375	Manufacturer/ supplier	
Keep/ Store away from clothing//	In case of fire: Evacuate area. Fight fire remotely due to the	or the competent authority to specify temperature.	
combustible materials.	risk of explosion.	P420	
Manufacturer/ supplier or the competent authority to specify other incompatible materials.		Store away from other materials.	
P234			
Keep only in original container.			

P280

Wear protective gloves/ eye protection/ face protection.

Manufacturer/ supplier or the competent authority to specify type of equipment.

Self-reactive substances and mixtures

Hazard category	Signal word	Hazard statement	Symbol
Туре С	Danger	H242 Heating may cause a fire	.
Type D	Danger	H242 Heating may cause a fire	
Туре Е	Warning	H242 Heating may cause a fire	Flame
Type F	Warning	H242 Heating may cause a fire	

Precautionary statements

Prevention	Response	Storage	Disposal
P210	P370 + P378	P403 + P235	P501
Keep away from heat/sparks/ open flames/hot surfaces	In case of fire: Use for extinction Manufacturer/ supplier	Store in a well- ventilated place. Keep cool.	Dispose of contents/ container to
No smoking.	or the competent	P411	local/ regional/ national
Manufacturer/supplier or the competent authority to specify applicable ignition source(s).	authority to specify appropriate media <i>if water increases risk.</i>	Store at temperatures not exceeding °C/°F.	international regulations (to be specified).
P220		Manufacturer/supplier	
Keep/Store away from clothing// combustible materials.		or the competent authority to specify temperature.	
		P420	
Manufacturer/ supplier or the competent authority to specify other incompatible materials.		Store away from other materials.	
P234			
Keep only in original container.			
P280			
Wear protective gloves/ eye protection/face protection.			
Manufacturer/ supplier or the competent authority to specify type of equipment.			

Note: Hazard category Type G: There are no label elements allocated to this hazard category

Hazard category Signal word Hazard statement

1

Danger

H250 Catches fire spontaneously if exposed to air



Symbol

Flame

Prevention	Response	Storage	Disposal
P210	P302 + P334	P422	
Keep away from heat/ sparks/ open flames/ hot surfaces No	IF ON SKIN: Immerse in cool water/ wrap with wet bandages	Store contents under. Manufacturer/ supplier or the competent authority to specify	
smoking.	P370 + P378		
Manufacturer/supplier or the competent authority to specify applicable ignition sources(s).	In case of fire: Use for extinction	appropriate liquid or inert gas.	
	Manufacturer/ supplier		
P222	or the competent		
Do not allow contact	authority to specify appropriate media.		
with air.	-if water increases risk.		
P280			
Wear protective gloves/ eye protection/ face protection.			
Manufacturer/ supplier or the competent authority to specify type of equipment.			

Pyrophoric solids

Hazard category	Signal word	Hazard staten	nent	Symbol
1	Danger	H250 Catches exposed to ai	fire spontaneously if r	
recautionary sta	atements			Flame
Prevention	Respons	e	Storage	Disposal
P210	P335 + P	334	P422	
Keep away from he sparks/ open flame hot surfaces No smoking.	s/ particles Immerse	f loose from skin. in cool water/ vet bandages	Store contents under Manufacturer/ supplier or the competent authority to specify appropriate liquid or inert	
Manufacturer/supplie		378		
the competent author to specify applicable ignition sources(s).	fity In case of for extine	f fire: Use ction	gas.	
P222	Manufa or the cor	acturer/ supplier		
Do not allow contac with air.		to specify		
P280	-if water	increases risk.		
Wear protective glo eye protection/ face protection.				
Manufacturer/ supplie the competent author to specify type of equipment.				

Self-heating substances and mixtures

Hazard category	Signal word	Hazard statement	Symbol
1	Danger	H251 Self-heating; may catch fire	×
2	Warning	H252 Self-heating in large quantities; may catch fire	

Flame

Prevention	Response	Storage	Disposal	
P235 + P410		P407		
Keep cool. Protect from sunlight.		Maintain air gap between stacks/		
P280		pallets.		
Wear protective gloves/		P413		
eye protection/ face protection.		Store bulk masses greater than … kg/…l	bs	
Manufacturer/ supplier or the competent authority		at temperatures not exceeding°C/°F.		
to specify type of		Manufacturer/supplie	er	
equipment.		or the competent authority to specify ma	SS	
		and temperature.		
		P420		
		Store away from othe materials.	r	

Substances and mixtures which, in contact with water, emit flammable gases

Hazard category	Signal word	Hazard statement	Symbol
1	Danger	H260 In contact with water releases flammable gases, which may ignite spontaneously	
2	Danger	H261 In contact with water releases flammable gases	Flame

Precautionary statements

Prevention	Response	Storage	Disposal	
P223	P335 + P334	P402 + P404	P501	
Keep away from any possible contact with water, because of violent reaction and possible flash fire.	Brush off loose particles from skin and immerse in cool water/ wrap in wet bandages.	Store in a dry place. Store in a closed container.	Dispose of contents/ container to in accordance with local/regional/national/	
P231 + P232 Handle under inert gas.	P370 + P378 In case of fire: Use for extinction		international regulations (to be specified).	
Protect from moisture.	Manufacturer/supplier or the competent			
Wear protective gloves/ eye protection/ face protection.	authority to specify appropriate media.			
Manufacturer/supplier or the competent authority to specify type of equipment.				

Substances and mixtures which, in contact with water, emit flammable gases

Hazard category	Signal word	Hazard statement	Symbol
3	Warning	H261 In contact with water releases flammable gases	Flame

Prevention	Response	Storage	Disposal
P231 + P232	P370 + P378	P402 + P404	P501
Handle under inert gas. Protect from moisture.	In case of fire: Use for extinction.	Store in a dry place. Store in a closed	Dispose of contents/ container to
P280	Manufacturer/ supplier	container.	in accordance with
Wear protective gloves/ eye protection/ face protection.	or the competent authority to specify appropriate media.		local/ regional/ national/ international regulations (to be specified).
Manufacturer/ supplier or the competent authority to specify type of equipment.	-if water increases risk.		

Oxidising liquids

Hazard category	Signal word	Hazard statement	Symbol
1	Danger	H271 May cause fire or explosion; strong oxidiser	Ö
			Flame over circle

Prevention	Response	Storage	Disposal
P210	P306 + P360		P501
Keep away from heat.	IF ON CLOTHING:		Dispose of contents/
P220	Rinse immediately contaminated clothing		container to
Keep/ Store away from clothing and other combustible materials.	and skin with plenty of water before removing clothes.		in accordance with local/ regional/ national/ international regulations (to be specified).
P221	P371 + P380 + P375		
Take any precaution to avoid mixing with combustibles/	In case of major fire and large quantities: Evacuate area. Fight		
Manufacturer/ supplier	fire remotely due to the risk of explosion.		
or the competent authority to specify other	P370 + P378		
incompatible materials. P280	In case of fire: Use for extinction.		
Wear protective gloves / eye protection/ face protection.	Manufacturer/ supplier or the competent authority to specify		
Manufacturer/ supplier or the competent authority to specify type of equipment.	appropriate media. -if water increases risk.		
P283			
Wear fire/ flame resistant/ retardant clothing.			

Oxidising liquids

Hazard category	Signal word	Hazard statement	Symbol	
2 3	Danger Warning	H272 May intensify fire; oxidiser H272 May intensify fire; oxidiser	A	

Flame over circle

Prevention	Response	Storage	Disposal
P210	P370 + P378		P501
Keep away from heat. P220	In case of fire: Use for extinction.		Dispose of contents/ container to
Keep/ Store away from clothing// combustible materials.	Manufacturer/ supplier or the competent authority to specify appropriate media.		in accordance with local/ regional/ national/ international regulations (to be specified).
Manufacturer/ supplier or the competent authority to specify other incompatible materials.	-if water increases risk.		、 · ,
P221			
Take any precaution to avoid mixing with combustibles/			
Manufacturer/ supplier or the competent authority to specify other incompatible materials.			
P280			
Wear protective gloves / eye protection/ face protection.			
Manufacturer/ supplier or the competent authority to specify type of equipment.			

Oxidising solids

Hazard category	Signal word	Hazard statement	Symbol
1	Danger	H271 May cause fire or explosion; strong oxidiser	Flame over circle

Prevention	Response	Storage	Disposal
P210	P306 + P360		P501
Keep away from heat.	IF ON CLOTHING:		Dispose of contents/
P220	Rinse immediately contaminated clothing		container to
Keep/ Store away from clothing and other combustible materials.	and skin with plenty of water before removing clothes.		in accordance with local/ regional/ nationa international regulatior (to be specified).
P221	P371 + P380 + P375	P371 + P380 + P375	
Take any precaution to avoid mixing with combustibles/	In case of major fire and large quantities: Evacuate area. Fight		
Manufacturer/ supplier or the competent authority to specify other	fire remotely due to the risk of explosion.		
	P370 + P378		
incompatible materials.	In case of fire: Use		
P280	for extinction.		
Wear protective gloves / eye protection/ face protection.	Manufacturer/ supplier or the competent authority to specify		
Manufacturer/ supplier or the competent authority to specify type of equipment.	appropriate media. -if water increases risk.		
P283			
Wear fire/ flame resistant/ retardant clothing.			

Hazard category	Signal word	Hazard statement	Symbol
2	Danger	H272 May intensify fire; oxidiser	ð
3	Warning	H272 May intensify fire; oxidiser	

Flame over circle

Prevention	Response	Storage	Disposal
P210	P370 + P378		P501
Keep away from heat. P220	In case of fire: Use for extinction.		Dispose of contents/ container to
Keep/ Store away from clothing//combustible materials.	Manufacturer/ supplier or the competent authority to specify appropriate media.		in accordance with local/ regional/ national/ international Regulations (to be specified).
Manufacturer/ supplier or the competent authority to specify other incompatible materials.	-if water increases risk.		
P221			
Take any precaution to avoid mixing with combustibles/			
Manufacturer/ supplier or the competent authority to specify other incompatible materials.			
P280			
Wear protective gloves / eye protection/ face protection.			
Manufacturer/ supplier or the competent authority to specify type of equipment.			

Hazard category	Signal word	Hazard statement	Symbol
Туре А	Danger	H240 Heating may cause an explosion	Exploding bomb
Precautionary st	atements		
Prevention	Response	Storage	Disposal
P210		P411 + P235	P501
Keep away from he sparks/ open flame hot surfaces - No		Store at temperatures not exceeding °C/°F. Keep cool.	Dispose of contents/ container to in accordance with local/ regional/ nationa international regulation (to be specified).
smoking. Manufacturer/ suppli the competent author to specify applicable ignition source(s).	ority	Manufacturer/supplier or the competent authority to specify temperature.	
P220		P410	
Keep/Store away fr	om	Protect from sunlight.	
clothing// combustible mater		P420	
Manufacturer /sup or the competent authority to specify incompatible materia	pplier	Store away from other materials.	
P234			
Keep only in origin container.	al		
P280			
Wear protective glo eye protection/ fac protection.			
Manufacturer/ suppli the competent author to specify type of equipment.			

Organic peroxides

Hazard category	Signal word	Hazard statement	Symbol
Туре В	Danger	H241 Heating may cause a fire or explosion	
			Exploding bomb, and
			Flame

Prevention	Response	Storage	Disposal
P210		P411 + P235	P501
Keep away from heat/ sparks/ open flames/		Store at temperatures not exceeding	Dispose of contents/ container to
hot surfaces No smoking.		°C/°F. Keep cool.	in accordance with
Manufacturer/supplier or the competent authority		Manufacturer/ supplier or the competent authority to specify temperature.	local/ regional/ national/ international regulations (to be specified).
to specify applicable ignition source(s).		P410	
P220		Protect from sunlight.	
Keep/ Store away from		P420	
clothing// combustible materials.		Store away from other materials.	
Manufacturer/ supplier or the competent authority to specify incompatible materials.			
P234			
Keep only in original container.			
P280			
Wear protective gloves/ eye protection/ face protection.			
Manufacturer/ supplier or the competent authority to specify type of equipment.			

Organic peroxides

Hazard category	Signal word	Hazard statement	Symbol
Туре С	Danger	H242 Heating may cause a fire	
Туре D	Danger	H242 Heating may cause a fire	
Туре Е	Warning	H242 Heating may cause a fire	Flame
Type F	Warning	H242 Heating may cause a fire	

Prevention	Response	Storage	Disposal
P210		P411 + P235	P501
Keep away from heat/ sparks/ open flames/ hot surfaces. - No smoking.		Store at temperatures not exceeding°C/°F. Keep cool.	Dispose of contents/ containe to in accordance with local/ regional/ national/ international
Manufacturer/ supplier or the competent authority to specify applicable ignition		Manufacturer/ supplier or the competent authority to specify temperature.	regulations (to be specified).
source(s).		P410	
P220 Keep/ Store away		Protect from sunlight.	
from clothing//		P420	
combustible materials		Store away from	
Manufacturer/ supplier or the competent authority to specify incompatible materials.		other materials.	
P234			
Keep only in original container.			
P280			
Wear protective gloves/ eye protection/ face protection.			
Manufacturer/ supplier or the competent authority to specify type of equipment.			

Hazard category	Signal word	Hazard state	ement	Symbol
1	Warning	H290 May be corrosive to metals		Corrosion
Precautionary st	atements			-
Prevention	Respons	e	Storage	Disposal
P234	P390		P406	
Keep only in origina container.	al Absorb spillage to prevent material damage.		Store in corrosive resistant/ container with a resistant inner liner.	
			Manufacturer/ supplier or the competent authority to specify other compatible materials.	
Acute toxicity – o	oral			
Hazard category	Signal word	Hazard state	ement	Symbol
1	Danger	H300 Fatal i	if swallowed	•
2	Danger	H300 Fatal i	if swallowed	

Prevention	Response	Storage	Disposal	
P264	P301 + P310	P405	P501	
Washthoroughly after handling.	IF SWALLOWED: Immediately call a	Store locked up.	Dispose of contents/ container to	
Manufacturer/ supplier or the competent	POISON CENTER or doctor/ physician.		in accordance with local/ regional/ national/	
authority to specify parts	P321		international regulations	
of the body to be washed after handling.	Specific treatment (see on this label)		(to be specified).	
P270	Reference to			
Do not eat, drink or smoke when using this product.	supplemental first aid instruction.			
	-if immediate administration of antidote is required.			
	P330			
	Rinse mouth.			

Acute toxicity –	oral		
Hazard category	Signal word	Hazard statement	Symbol
3	Danger	H301 Toxic if swallowed	Skull and crossbones
Precautionary s	tatements		
Prevention	Respons	e Storage	Disposal

Prevention	Response	Storage	Disposal	
P264	P301 + P310	P405	P501	
Washthoroughly after handling. Manufacturer/ supplier or the competent authority to specify parts of the body to be washed after handling.	IF SWALLOWED: Immediately call a POISON CENTER or doctor/ physician. P321 Specific treatment (see on this label)	Store locked up.	Dispose of contents/ container to in accordance with local/ regional/ national/ international regulations (to be specified).	
P270 Do not eat, drink or smoke when using this product.	 Reference to supplemental first aid instruction. <i>-if immediate administration of antidote is required.</i> P330 Rinse mouth. 			

Hazard category	Signal word	Hazard statement	Symbol	
4	Warning	H302 Harmful if swallowed	!	
			Exclamation mark	
Precautionary state	ements			
Prevention	Respons	e Storage	Disposal	
P264	P301 + P	312	P501	
Washthoroughly after handling.		LOWED: Call a CENTER or	Dispose of contents/ container to	
Manufacturer/ suppli or the competent	er feel unw	hysician if you ell.	in accordance with local/ regional/ national	
authority to specify part			international regulations	
of the body to be washe after handling.	Rinse me	outh.	(to be specified).	
P270				
Do not eat, drink or smoke when using the product.	S			

Hazard category	Signal word	Hazard statement	Symbol
1	Danger	H310 Fatal in contact with skin	
2	Danger	H310 Fatal in contact with skin	

Prevention	Response	Storage	Disposal
P262	P302 + P350	P405	P501
Do not get in eyes, on skin, or on clothing.	IF ON SKIN: Gently wash with plenty of	Store locked up.	Dispose of contents/ container to
P264	soap and water.		in accordance with
Wash thoroughly	P310		local/ regional/ national/
after handling.	Immediately call a		international regulations (to be specified).
Manufacturer/ supplier or the competent	POISON CENTRE or doctor/ physician.		(
authority to specify parts	P322		
of the body to be washed after handling.	Specific measures (see on this label)		
P270	Reference to		
Do not eat, drink or smoke when using this	supplemental first aid instruction.		
product.	-if immediate measures		
P280	such as specific		
Wear protective gloves/ protective clothing.	cleansing agent is advised.		
Manufacturer/ supplier or	P361		
the competent authority to specify type of equipment.	Remove/ Take off immediately all contaminated clothing.		
	P363		
	Wash contaminated clothing before reuse.		

Hazard category	Signal word	Hazard statement	Symbol
3	Danger	H311 Toxic in contact with skin	

Prevention	Response	Storage	Disposal
P280	P302 + P352	P405	P501
Wear protective gloves/ protective clothing.	IF ON SKIN: Wash with plenty of soap and	Store locked up.	Dispose of contents/ container to
Manufacturer/ supplier or		in accordance with	
the competent authority to specify type of	P312		local/ regional/ national/ international regulations
equipment.	Call a POISON CENTRE or doctor/ physician if you feel unwell.		(to be specified).
	P322		
	Specific measures (see on this label)		
	Reference to supplemental first aid instruction.		
	-if measures such as specific cleansing agent is advised.		
	P361		
	Remove/ Take off immediately all contaminated clothing.		
	P363		
	Wash contaminated clothing before reuse.		

Hazard category	Signal word	Hazard statem	ent	Symbol
4	Warning	arning H312 Harmful in contact with skin		ľ
				Exclamation mark
Precautionary state	ements			
Prevention	Response	e	Storage	Disposal
P280	P302 + P3	352		P501
Wear protective glove protective clothing.	plenty of	IF ON SKIN: Wash with plenty of soap and		Dispose of contents/ container to
Manufacturer/ supplier				in accordance with
the competent authority to specify type of equipment.	Call a PO	ISON CENTRE / physician if unwell.		local/ regional/ national/ international regulations (to be specified).
	P322			
	Specific I	measures (see a label)		
	Referer supplement instruction	ntal first aid		
		ures such as cleansing agent ed.		
	P363			
		ntaminated before reuse.		

Hazard category	Signal word	Hazard statement	Symbol
1	Danger	H330 Fatal if inhaled	
2	Danger	H330 Fatal if inhaled	



Prevention	Response	Storage	Disposal
P260	P304 + P340	P403 + P233	P501
Do not breathe dust/ fume/ gas/ mist/ vapours/ spray. Manufacturer/supplier or the competent authority to specify applicable conditions. P271 Use only outdoors or in a well-ventilated area.	IF INHALED: Remove victim to fresh air and keep at rest in a position comfortable for breathing. P310 Immediately call a POISON CENTER or doctor/ physician. P320	Store in a well- ventilated place. Keep container tightly closed. - <i>if product is volatile so</i> <i>as to generate</i> <i>hazardous atmosphere.</i> P405 Store locked up.	Dispose of contents/ container to in accordance with local/ regional/ national/ international regulations (to be specified).
P284	Specific treatment is		
Wear respiratory protection.	urgent (see on this label)		
Manufacturer/ supplier or the competent authority to specify equipment.	Reference to supplemental first aid instruction. <i>-if immediate</i> <i>administration of</i> <i>antidote is required.</i>		

Hazard category	Signal word	Hazard statement	Symbol
3	Danger	H331 Toxic if inhaled	Skull and crossbones

Prevention	Response	Storage	Disposal
P261	P304 + P340	P403 + P233	P501
Avoid breathing dust/ fume/ gas/ mist/ vapours/ spray.	IF INHALED: Remove victim to fresh air and keep at rest in a	Store in a well- ventilated place. Keep container tightly	Dispose of content/ container to
Manufacturer/ supplier or the competent authority to specify applicable conditions.	position comfortable for breathing. P311	closed. -if product is volatile so as to generate hazardous atmosphere.	international regulations (to be specified).
P271	Call a POISON CENTER or doctor/ physician.	P405	
Use only outdoors or in	P321	Store locked up.	
a well-ventilated area.	Specific treatment (see on this label)		
	Reference to supplemental first aid instruction.		
	-if immediate specific measures are required.		

Acute toxicity – inhalation				
Signal word	Hazard statement		Symbol	
Warning	H332 Harmful if inhaled		1	
			Exclamation mark	
tements				
Response	e Sto	rage	Disposal	
P304 + P3	P304 + P340			
victim to keep at re	IF INHALED: Remove victim to fresh air and keep at rest in a			
P312				
r in a.	unwen.			
	Signal word Warning tements Response P304 + Pa t/ IF INHAL victim to keep at ro position for breate P312 Call a PO or doctor you feel of	Signal word Hazard statement Warning H332 Harmful if inh tements Response Response Stor P304 + P340 P304 + P340 t/ IF INHALED: Remove victim to fresh air and keep at rest in a position comfortable for breathing. P312 Call a POISON CENTER or doctor/ physician if you feel unwell.	Signal word Hazard statement Warning H332 Harmful if inhaled tements Response Response Storage P304 + P340 IF INHALED: Remove victim to fresh air and keep at rest in a position comfortable for breathing. P312 Call a POISON CENTER or doctor/ physician if you feel unwell.	

Hazard category	Signal word	Hazard statement		Symbol	
1A to 1C	Danger	H314 Causes : eye damage	severe skin burns and	Corrosion	
Precautionary stat	ements				
Prevention	Respons	e	Storage	Disposal	
P260	P301 + P	330 + P331	P405	P501	
Do not breathe dusts mists.	mouth. D	LOWED: Rinse Do NOT induce	Store locked up.	Dispose of contents/ container to	
-if inhalable particles dusts or mists may occur during use.	P303 + P	361 + P353		in accordance with local/ regional/ national/ international regulations	
P264	IF ON SK Remove/	(IN (or hair): Take off		(to be specified).	
Washthoroughly after handling.		tely all nated clothing. in with water/			
Manufacturer/ suppli or the competent					
authority to specify par					
of the body to be wash after handling.		ntaminated before reuse.			
P280	P304 + P	340			
Wear protective glove protective clothing/ e protection/ face protection.	eye victim to keep at r position	comfortable			
Manufacturer /supplier the competent authority		ning.			
to specify type of equipment.	Immediat	tely call a CENTER or hysician.			
	P321				
	Specific on this	treatment (see s label)			
	Refere suppleme instructior	ental first aid			
	or the c authority	ncturer/ supplier ompetent / may specify a ng agent if iate.			
	P305 + P	351 + P338			
	cautious for sever Remove lenses, if	ES: Rinse ly with water al minutes. contact f present and lo. Continue			

Hazard category	Signal word	Hazard stater	nent	Symbol
2	Warning	Varning H315 Causes skin irritation		Ţ
				Exclamation mar
Precautionary stat	ements			
Prevention	Response	e	Storage	Disposal
P264	P302 + P	352		
Wash thoroughly after handling.	plenty of	IN: Wash with soap and		
Manufacturer/ supp				
or the competent authority to specify par of the body to be wash after handling.		treatment (see alabel)		
P280		Reference to		
Wear protective glov		ntal first aid n.		
Manufacturer/ supplier the competent authorit to specify type of equipment.	y or the co authority	cturer/ supplier ompetent v may specify a g agent if ate.		
	P332 + P	313		
	lf skin irr Get medi advice/at			
	P362			
		contaminated and wash use.		

Hazard category	Signal word	Hazard statement	Symbol
I	Danger	H318 Causes serious eye damage	Corrosion
recautionary stat	tements		
Prevention	Response	e Storage	Disposal
P280	P305 + P3	351 + P338	
Wear eye protection/face protection.	for severa	y with water al minutes.	
Manufacturer/supplier the competent authorit to specify type of equipment.	easy to d rinsing.	present and o. Continue	
	P310 Immediat	elv call a	
		CENTER or	
ye damage/irritat	tion		
Hazard category	Signal word	Hazard statement	Symbol
2A	Warning	H319 Causes serious eye irritation	Ţ
			Exclamation mark
Precautionary stat	tements		
Prevention	Response	e Storage	Disposal
Prevention P264		e Storage 351 + P338	Disposal
	P305 + P3	351 + P338	Disposal
P264 Wash thoroughly after handling. Manufacturer/suppl or the competent authority to specify pa of the body to be wash	P305 + P3 IF IN EYE cautiousl for severa Remove lenses, if	351 + P338 S: Rinse y with water al minutes.	Disposal
P264 Wash thoroughly after handling. Manufacturer/suppl or the competent authority to specify pa of the body to be wash after handling.	P305 + P3 IF IN EYE cautiousl for severa Remove lenses, if easy to d	351 + P338 S: Rinse y with water al minutes. contact present and o. Continue	Disposal
P264 Wash thoroughly after handling.	P305 + P3 IF IN EYE cautiousl for severa Remove lenses, if easy to d rinsing. P337 + P3 If eye irri	351 + P338 S: Rinse y with water al minutes. contact present and o. Continue 313 tation Get medical	Disposal

Sensitisation – respiratory

Hazard category	Signal word	Hazard statement	Symbol
1, 1A, 1B	Danger	H334 May cause allergy or asthma symptoms or breathing difficulties if inhaled	

Health Hazard

Prevention	Response	Storage	Disposal
P261	P304 + P341		P501
Avoid breathing dust/ fume/ gas/ mist/ vapours/ spray.	IF INHALED: If breathing is difficult, remove victim to fresh		Dispose of contents/ container to
Manufacturer/supplier or the competent authority to specify applicable	air and keep at rest in a position comfortable for breathing.		local/ regional/ national/ international regulations (to be specified).
conditions.	P342 + P311		
P285	If experiencing		
In case of inadequate ventilation wear respiratory protection.	respiratory symptoms: Call a POISON CENTER or doctor/ physician.		
Manufacturer/supplier or the competent authority to specify equipment			

Sensitisation – s	skin				
Hazard category	Signa	l word	Hazard statemer	t	Symbol
1, 1A, 1B Warn		ng H317 May cause an allergic skin reaction			Ĩ
					Exclamation mark
Precautionary st	atem	ents			
Prevention		Respo	nse	Storage	Disposal
P261		P302 +	P352		P501
Avoid breathing dust/ fume/ gas/ mist/		IF ON SKIN: Wash with plenty of soap and water.			Dispose of contents/ container to
vapours/ spray. Manufacturer/ suppl	ier or	P333 + P313			in accordance with local/ regional/ national/
the competent authority to specify applicable conditions.		If skin irritation or rash occurs: Get medical advice/ attention.			international regulations (to be specified).
P272		P321			
Contaminated wor clothing should no allowed out of the					
workplace Re P280 suppl instru Wear protective gloves		suppler	erence to nental first aid		
			ifacturer/ supplier		
Manufacturer/ supplier or the competent authority to specify type of equipment.		or the autho	competent rity may specify a sing agent if		
		P363			
			contaminated g before reuse.		

Hazard category	Signal word	Hazard statement	Symbol
1A, 1B	Danger	H340 May cause genetic defects <>	
2	Warning	H341 Suspected of causing genetic defects <>	
		<> (state route of exposure if it is conclusively proven that no other routes of exposure cause the hazard)	Health hazard

Prevention	Response	Storage	Disposal
P201	P308 + P313	P405	P501
Obtain special instructions before	IF exposed or concerned: Get	Store locked up.	Dispose of contents/ container to
use.	medical advice/attention.		in accordance with
P202	advice/attention.		local/ regional/ national/
Do not handle until all safety precautions have been read and understood.			international regulations (to be specified).
P281			
Use personal protective equipment as required.			

Carcinogenicity

Hazard category	Signal word	Hazard statement	Symbol
1A, 1B	Danger	H350 May cause cancer <>	
2	Warning	H351 Suspected of causing cancer <>	
		<> (state route of exposure if it is conclusively proven that no other routes of exposure cause the hazard).	Health hazard

Prevention	Response	Storage	Disposal
P201	P308 + P313	P405	P501
Obtain special instructions before	IF exposed or concerned: Get	Store locked up.	Dispose of contents/ container to
use.	medical advice/attention.		in accordance with
P202			local/ regional/ national/
Do not handle until all safety precautions have been read and understood.			international regulations (to be specified).
P281			
Use personal protective equipment as required.			

Hazard category Signal word Hazard statement S	Symbol
	Health

Prevention	Response	Storage	Disposal
P201	P308 + P313	P405	P501
Obtain special instructions before	IF exposed or concerned: Get	Store locked up.	Dispose of contents/ container to
use. P202	medical advice/attention.		in accordance with local/ regional/ national/ international regulations (to be specified).
Do not handle until all safety precautions have been read and understood.			
P281			
Use personal protective equipment as required.			

Toxic to reproduction (effects on or via lactation)

Hazard category	Signal word	Hazard state	ment		Symbol
(additional)	No signal word	H362 May ca	use harm to breast-fed	harm to breast-fed children	
Precautionary s	statements				
Prevention	Respo	onse	Storage	Disposa	al
P201	P308 -	+ P313			
		osed or rned: Get al			
P260	advice	attention.			
Do not breathe du mists.	ists or				
-if inhalable partic dusts or mists ma occur during use.	<i>iy</i>				
P263					
Avoid contact dur pregnancy/while nursing.	ing				
P264					
Wash thorough after handling.	nly				
Manufacturer/sup or the competent authority to specify of the body to be w after handling.	parts				
P270					
Do not eat, drink of smoke when usin product.					

Hazard category	Signal word	Hazard statement	Symbol
1	Danger	H370 Causes damage to organs <> <<>> <> (or state all organs affected if known)	
		<<>> (state route of exposure if it is conclusively proven that no other routes of exposure cause the hazard)	Health hazard

Prevention	Response	Storage	Disposal
P260	P307 + P311	P405	P501
Do not breathe dust/ fume/ gas/ mist/	IF exposed: Call a POISON CENTER or	Store locked up.	Dispose of contents/ container to
vapours/ spray. Manufacturer/ supplier or	doctor/ physician. P321		in accordance with local/ regional/ national/
the competent authority to specify applicable conditions.	Specific treatment (see on this label)		international regulations (to be specified).
P264	Reference to supplemental first aid		
Washthoroughly after handling.	instruction.		
Manufacturer/ supplier or the competent authority to specify parts of the body to be washed after handling.	are required.		
P270			
Do not eat, drink or smoke when using this product.			

Hazard category	Signal word	Hazard statement	Symbol
2	Warning	H371 May cause damage to organs <> <<> <> (or state all organs affected, if known) <<> (state route of exposure if it is conclusively proven that no other routes of exposure cause the hazard)	Health hazard

Prevention	Response	Storage	Disposal
P260	P309 + P311	P405	P501
Do not breathe dust/ fume/ gas/ mist/ vapours/ spray.	IF exposed or if you feel unwell: Call a POISON CENTER or	Store locked up.	Dispose of contents/ container to
Manufacturer/ supplier or the competent authority to specify applicable conditions.	doctor/ physician.		in accordance with local/ regional/ national/ international regulations (to be specified).
P264			
Washthoroughly after handling.			
Manufacturer/ supplier or the competent authority to specify parts of the body to be washed after handling.			
P270			
Do not eat, drink or smoke when using this product.			

Hazard category	Signal word	Hazard statemen	t	Symbol
3	Warning	-	respiratory irritation; or drowsiness or dizziness	1
				Exclamation mark
Precautionary s	tatements			
Prevention	Resp	onse	Storage	Disposal
P261	P304	+ P340	P403 + P233	P501
Avoid breathing d fume/ gas/ mist/	victin	IALED: Remove to fresh air and	Store in a well- ventilated place. Keep	Dispose of contents/ container to
vapours/ spray.	positi	p at rest in a sition comfortable breathing.	container tightly closed.	in accordance with
Manufacturer/ supplier the competent authority			-if product is volatile so	local/ regional/ national/ international regulations
to specify applicable conditions.	e P312		as to generate hazardous atmosphere.	(to be specified).
		POISON CENTER		
P271		or doctor/ physician if you feel unwell.	P405	
Use only outdoors a well-ventilated a	s or in f		Store locked up.	

Specific target organ toxicity (repeated exposure)

Hazard category	Signal word	Hazard statement	Symbol
1	Danger	H372 Causes damage to organs <> through prolonged or repeated exposure <<>>	
		<> (state all organs affected, if known)	
		<<>> (state route of exposure if it is conclusively proven that no other routes of exposure cause the hazard)	Health hazard

Prevention	Response	Storage	Disposal
P260	P314		P501
Do not breathe dust/ fume/ gas/ mist/	Get medical advice/attention if you		Dispose of contents/ container to
vapours/ spray. Manufacturer/supplier or the competent authority to specify applicable conditions.	feel unwell.		in accordance with local/ regional/ national/ international regulations (to be specified).
P264			
Wash thoroughly after handling.			
Manufacturer/ supplier or the competent authority to specify parts of the body to be washed after handling.			
P270			
Do not eat, drink or smoke when using this product.			

Specific target organ toxicity (repeated exposure)

Hazard category	Signal word	Hazard statement	Symbol
2	Warning	H373 May cause damage to organs <> through prolonged or repeated exposure <<>>	
		<> (state all organs affected, if known)	
		<<>> (state route of exposure if it is conclusively proven that no other routes of exposure cause the hazard)	Health hazard

Precautionary statements

Preventior	1	Response	Storage	Disposal
P260		P314		P501
fume/ gas/		Get medical advice/attention if you		Dispose of contents/ container to
vapours/ spray. Manufacturer/supplier or the competent authority to specify applicable conditions.		feel unwell.		in accordance with local/ regional/ national/ international regulations (to be specified).
Aspiratio	n hazard			
Hazard category	Signal word	Hazard statement		Symbol

Hazard category	Signal word	Hazard statement	Symbol	
1	Danger	H304 May be fatal if swallowed and enters airways		



Health hazard

Precautionary statements

Prevention	Response	Storage	Disposal
	P301 + P310	P405	P501
	IF SWALLOWED: Immediately call a POISON CENTER or doctor/physician.	Store locked up.	Dispose of contents/ container to in accordance with local/ regional/ national/
	P331		international regulations
	Do NOT induce vomiting.		(to be specified).

D4. Additional non-GHS hazard statements

There are 12 non-GHS hazard statements recognised in Australia. These statements are not mandatory, and do not result in a chemical being considered a hazardous chemical under the WHS Regulation.

However, it is recommended that manufacturers and importers of hazardous chemicals include them on labels and in SDS where applicable to ensure that complete hazard information is provided to chemical users.

On their own these statements do not result in pictograms or signal words appearing on the label.

Physical hazard statements

AUH001: Explosive when dry

For explosive substances and mixtures placed on the market wetted with water or alcohols or diluted with other chemicals to suppress their explosive properties.

AUH006: Explosive with or without contact with air

For substances and mixtures which are unstable at ambient temperatures, such as acetylene.

AUH014: Reacts violently with water

For substances and mixtures which react violently with water, such as acetyl chloride, alkali metals and titanium tetrachloride.

AUH018: In use, may form flammable/explosive vapour/air mixture

For substances and mixtures not classified as flammable themselves, but which may form flammable/explosive vapour-air mixtures. For substances this might be the case for halogenated hydrocarbons; and for mixtures this might be the case due to a volatile flammable component or due to the loss of a volatile non-flammable component.

AUH019: May form explosive peroxides

For substances and mixtures which may form explosive peroxides during storage, such as diethyl ether, 1,4-dioxan.

AUH044: Risk of explosion if heated under confinement

For substances and mixtures not classified as explosive but which may nevertheless display explosive properties in practice if heated under sufficient confinement, in particular substances and mixtures that decompose explosively if heated in a steel drum do not show this effect if heated in less-strong containers.

Human health hazard statements

AUH029: Contact with water liberates toxic gas

For substances and mixtures which in contact with water or damp air, evolve gases classified for acute toxicity in category 1, 2 or 3 in potentially dangerous amounts, such as aluminium phosphide and phosphorus pentasulphide.

AUH031: Contact with acid liberates toxic gas

For substances and mixtures which react with acids to evolve gases classified for acute toxicity in category 3 in dangerous amounts, such as sodium hypochlorite, barium polysulphide.

AUH032: Contact with acid liberates very toxic gas

For substances and mixtures which react with acids to evolve gases classified for acute toxicity in category 1 or 2 in dangerous amounts; such as salts of hydrogen cyanide and sodium azide.

AUH066: Repeated exposure may cause skin dryness or cracking

For substances and mixtures which may cause concern as a result of skin dryness, flaking or cracking but which do not meet the criteria for skin irritancy, based on either practical observations or relevant evidence concerning their predicted effects on the skin.

AUH070: Toxic by eye contact

For substances or mixtures where an eye irritation test has resulted in overt signs of systemic toxicity or mortality among the animals tested, which is likely to be attributed to absorption of the substance or mixture through the mucous membranes of the eye. The statement should also be applied if there is evidence in humans for systemic toxicity after eye contact. The statement should also be applied where a substance or a mixture contains

another substance labelled for this effect, if the concentration of this substance is equal to, or greater than 0.1%.

AUH071: Corrosive to the respiratory tract

For substances and mixtures in addition to classification for inhalation toxicity, if data is available that indicate the mechanism of toxicity was corrosivity.

In addition to an appropriate acute toxicity symbol, a 'corrosion' symbol (similar to the 'corrosion' symbol used for skin and eye corrosivity) should be added along with the hazard statement 'Corrosive to the respiratory tract'.

For substances and mixtures in addition to classification for skin corrosivity, if no acute inhalation test data is available and which may be inhaled.

Appendix E—Precedence rules for label elements

This appendix provides information on the rules of precedence of certain label elements, and general guidance for when redundant elements may be omitted from a label.

Duplication or redundancy of label elements may occur where a hazardous chemical meets the criteria for more than one hazard class or category. Duplication of an element may occur where:

a specific precautionary statement applies to several hazard categories into which a particular chemical is classified

an element may become redundant because a more stringent control applies to another hazard category (for example, the type of PPE required).

Duplicate or redundant information should not be included on a label.

Multiple hazards and precedence of hazard information

Hazard pictograms

The following rules apply for the use of hazard pictograms on a label:

- where a transport of dangerous goods class label (pictogram) is required on the container to meet transport regulations, the equivalent hazard pictogram, as specified in the GHS, should not appear
- if the skull and crossbones hazard pictogram applies, the exclamation mark hazard pictogram should not appear
- if the corrosive hazard pictogram applies, the exclamation mark hazard pictogram should not appear if it is used to communicate skin or eye irritation
- if the health hazard pictogram appears for respiratory sensitisation, the exclamation mark hazard pictogram should not appear if it is used to communicate skin sensitisation, or for skin or eye irritation.

Hazard statements

Where hazard statements are required to be present on a label, then all of the assigned hazard statements must appear on the label except where:

- the statement duplicates or conflicts with another statement or other hazard information that is required on the label
- omission of the statement would not decrease the level of protection or information in relation to the hazards.

Signal words

Where the signal word 'Danger' applies, the signal word 'Warning' should not appear concomitantly.

Precautionary statements

Where precautionary statements are required to be present on a label, then normally not more than six to ten precautionary statements are required, unless necessary to reflect the nature and the severity of the hazards. For example, precautionary statements can be omitted if:

- the statement duplicates or conflicts with another statement or other hazard information that is required on the label
- omission of the statement would not decrease the level of protection or information in relation to the hazards.

Any conflict that arises between precautionary statements that are present on labels may be resolved by modifying the statements. However, the new statement(s) must give equivalent levels of information or protection.

It is not mandatory to include information relating to environmental hazard categories on the label of a workplace hazardous chemical. However, this information should be included if a fully GHS-compliant label is desired.

Example of where the omission of a precautionary statement is acceptable

An example where the omission of a precautionary statement on the label may be acceptable (and recommended) is where the use of personal protective equipment applies to different hazard categories for the same hazardous chemical.

For example, where the precautionary statements 'Wear face protection' and 'Wear gloves and face protection' are specified, then only the latter statement should appear on the label as it relates to the more stringent protective measures.

Example: applying precedence rules

In the following example, the chemical meets the criteria for both Flammable liquids (Category 2) and Skin Sensitisation (Category 1) as specified in the GHS. Table 7 shows all of the elements required for a label to meet the criteria for a substance or mixture that is classified as a flammable liquid (Category 2) and skin sensitiser (Category 1). No precedence rules are applied.

	Flammable liquids (Category 2)	Skin sensitisation (Category 1)
Signal word	Danger	Warning
Hazard statement	Highly flammable liquid and vapour	May cause an allergic skin reaction
Hazard Pictogram		
Precautionary Statements	Keep away from heat/sparks/open flames/hot surfaces. —No smoking.	Avoid breathing dust/fume/gas/mist/ vapours/spray.
otatements	Manufacturer/supplier or the competent authority to specify applicable ignition source(s).	Manufacturer/supplier or the competent authority to specify applicable conditions.
	Keep container tightly closed.	Contaminated work clothing should not be allowed out of the workplace.
	Ground/Bond container and receiving equipment	Wear protective gloves.
	if electrostatically sensitive material is for reloading if product is volatile so as to generate hazardous atmosphere.	Manufacturer/supplier or the competent authority to specify type of equipment.
	generale nazaruous almosphere.	IF ON SKIN: Wash with plenty of soap and water.

 Table 7 Example of hazard communication elements without precedence rules

Flammable liquids	Skin sensitisation
(Category 2)	(Category 1)
Use explosion-proof electrical/ventilating/ lighting//equipment.	If skin irritation or rash occurs: Get medical advice/attention.
Manufacturer/supplier or the competent authority to specify other equipment.	Specific treatment (see on this label)
	Reference to supplemental first aid instruction.
Use only non-sparking tools.	Manufacturer/supplier or the competent authority may specify a cleansing agent if appropriate.
Take precautionary measures against static discharge.	
	Wash contaminated clothing before
Wear protective gloves/eye protection/face protection	reuse.
Manufacturer/supplier or the competent	Dispose of contents/container to
authority to specify type of equipment.	in accordance with local/regional/national/international
IF ON SKIN (or hair): Remove/take off immediately all contaminated clothing. Rinse skin with water/shower.	regulations (to be specified).
In case of fire: Use for extinction.	
Manufacturer/supplier or the competent authority to specify appropriate media	
if water increases risk.	
Store in a well-ventilated place. Keep cool.	
Dispose of contents/container to	
in accordance with local/regional/national/international	

According to the precedence rules described above, the following elements should be omitted from the label:

The signal word 'Warning' because 'Danger' applies.

regulations (to be specified).

The precautionary statement 'Wear protective gloves...' because the statement 'Wear protective gloves and eye protection/face protection...' also applies, and therefore provides for more stringent PPE controls.

The statement 'Dispose of contents/container to...' as this is duplicated and should only appear on the label once.

The following precautionary statements refer to similar controls and may be combined to aid comprehensibility and to save label space:

- IF ON SKIN (or hair): Remove/take off immediately all contaminated clothing
- IF ON SKIN: Wash with plenty of soap and water

These statements could be combined to read:

IF ON SKIN (or hair): Remove/take off immediately all contaminated clothing and wash skin (or hair) with plenty of soap and water.

Table 8 shows the label elements that apply to a substance or mixture classified for (Flammable liquids (Category 2) and Skin sensitisation (Category 1) with the precedence rules applied.

Signal word	Danger
Hazard	Highly flammable liquid and vapour
statement	May cause an allergic skin reaction
Hazard pictogram	
Precautionary statements	Keep container tightly closed.
	Keep away from heat/sparks/open flame/hot surfaces—No smoking.
	Manufacturer/supplier or the competent authority to specify applicable ignition source(s).
	Ground/Bond container and receiving equipment.
	if electrostatically sensitive material is for reloading. if product is volatile so as to generate hazardous atmosphere.
	Use explosion-proof electrical/ventilating/lighting//equipment.
	Manufacturer/supplier or the competent authority to specify other equipment.
	Use only non-sparking tools.
	Take precautionary measures against static discharge.
	Wear protective gloves/eye protection/face protection
	Manufacturer/supplier or the competent authority to specify type of equipment.
	Avoid breathing dust/fume/gas/mist/vapours/spray.
	Manufacturer/supplier or the competent authority to specify applicable conditions.
	Contaminated work clothing should not be allowed out of the workplace.

In case of fire: Use ... for extinction.

...Manufacturer/supplier or the competent authority to specify appropriate media.

if water increases risk.

IF ON SKIN (or hair): Remove/take off immediately all contaminated clothing and wash skin (or hair) with plenty of soap and water. Rinse skin with water/shower.

If skin irritation or rash occurs: Get medical advice/attention.

Wash contaminated clothing before reuse.

Specific treatment (see ... on this label)

...Reference to supplemental first aid instruction

Manufacturer/supplier or the competent authority may specify a cleansing agent if appropriate.

Store in a well-ventilated place. Keep cool.

Dispose of contents/container to ...

...in accordance with local/regional/national/international regulations (to be specified).

Appendix F—Hazard pictograms

The nine hazard pictograms that are representative of the physical, health and/or environmental hazards are shown below.

Table 9 GHS Hazard pictograms

Pictogram	Hazard
	Explosive
	Gases under pressure
	Flammable
	Corrosive
	Oxidising
	Toxic (acute toxicity)
	Chronic health hazards
	Other health hazards

Pictogram

Hazard




Environmental hazards

Chronic health hazards include carcinogens, reproductive toxins, mutagens, specific target organ toxicants, and aspiration toxicants.

Other health hazards include skin, eye and respiratory irritation, allergic skin reactions, drowsiness and dizziness.

Appendix G—Comparison of hazard pictograms with ADG class labels

Table 10 Comparison of GHS hazard pictograms with their corresponding ADG class labels



Hazard pictogram	GHS Hazard classes	Dangerous Goods class label (pictogram)	Dangerous Goods classes
	Acute toxicity Skin irritants Eye irritants Skin sensitisers	No equivalent	
	Carcinogens Respiratory sensitisers Reproductive toxicants Target organ toxicants Germ cell mutagens	No equivalent	
	Eye corrosion Skin corrosion Corrosive to metal	CORROSIVE 8	Corrosive to metals
¥2	Aquatic toxicity Not covered within the scope of workplace hazardous chemicals requirements		Environmental hazard
No equivalent hazard pictogram	No equivalent hazard	MISCELLANEOUS DANGEROUS GODDS 9	Miscellaneous dangerous goods
No equivalent hazard pictogram	Not covered within the scope of workplace hazardous chemicals requirements	INFECTIOUS SUBSTANCE 6	Infectious

Hazard pictogram	GHS Hazard classes	Dangerous Goods class label (pictogram)	Dangerous Goods classes
No equivalent hazard pictogram	Not covered within the scope of workplace hazardous chemicals requirements	RADIOACTIVE I Annum Z	Radioactive

Appendix H—Example labels

This appendix contains example labels that have been produced in accordance with the labelling system described in this Code (in some cases they have been reduced in size for the purpose of presentation in this document.

Examples 1–4 are prepared for a hypothetical hazardous mixture, *Flammosol. Flammosol* contains 95% aliphatic hydrocarbons and 5% toxicole and is classified as Flammable liquids (Category 2), acute toxicity—oral (Category 3) and skin corrosion/irritation (Category 2).

Note: it is assumed that 'toxicole' is an acceptable technical name.

Additional examples are available in annex 7 to the GHS, which can be accessed from the <u>UNECE</u> website.

Example 1: Flammosol label containing the full set of workplace labelling information

The general precautionary statements 'Read label before use' and 'Keep out of reach of children' have been included. Inclusion of these statements is not mandatory. In accordance with precedence rules described in <u>Appendix E</u>, the exclamation mark hazard pictogram and 'Warning' signal word have been omitted and duplicate precautionary statements have not been included.

Read label before use. Keep out of reach of children

Flammosol FLAMMABLE LIQUID, TOXIC N.O.S. (aliphatic hydrocarbons, toxicole) **UN 1992** Contains: 4 L Aliphatic hydrocarbons 95% Toxicole 5% DANGER Highly flammable liquid and vapour Toxic if swallowed Causes skin irritation IF ON SKIN (or hair): Take off contaminated In case of fire: Use powder for extinction. clothing and wash before reuse. Rinse skin using plenty of soap and water. Keep away from sparks and open flames. -No smoking. If skin irritation occurs: Get medical Keep container tightly closed. advice/attention. IF SWALLOWED: Immediately call a Ground/bond container and receiving POISON CENTRE or doctor/physician. equipment. Rinse mouth. Use explosion-proof electrical equipment. Use only non-sparking tools.

	Take precautionary measures against static discharge.
Store locked up in a well-ventilated place. Keep cool.	Wear protective gloves and eye and face protection.
	Wash hands thoroughly after handling.
Dispose of contents/container in accordance with Jurisdictional regulations.	Do not eat, drink or smoke when using this product.
Refer to the safety data sheet before use.	

Madeup Chemical Company, 999 Chemical Street, Chemical Town, My State. Telephone: 1300 000 000

www.madeup-chemical-company.com.au

Example 2: Flammosol label containing the full set of workplace labelling information using 2 separate panels

Front panel

Read label before use. Keep out of reach of children

Flammosol FLAMMABLE LIQUID, TOXIC N.O.S.

(aliphatic hydrocarbons, toxicole)

UN 1992

Contains:

4 L

Aliphatic hydrocarbons 95% Toxicole 5%



DANGER

Highly flammable liquid and vapour Toxic if swallowed Causes skin irritation


Madeup Chemical Company, 999 Chemical Street, Chemical Town, My State. Telephone: 1300 000 000 www.madeup-chemical-company.com.au IF ON SKIN (or hair): Take off contaminated clothing and wash before reuse. Rinse skin using plenty of soap and water. If skin irritation occurs: Get medical advice/attention. IF SWALLOWED: Immediately call a POISON CENTRE or doctor/physician. Rinse mouth. In case of fire: Use powder for extinction. Keep away from sparks and open flames. -No smoking. Keep container tightly closed. Ground/bond container and receiving equipment. Use explosion-proof electrical equipment. Use only non-sparking tools. Take precautionary measures against static discharge. Wear protective gloves and eye and face protection. Wash hands thoroughly after handling. Do not eat, drink or smoke when using this product. Store locked up in a well-ventilated place. Keep cool. Dispose of contents/container in accordance with Jurisdictional Regulations.

Refer to the safety data sheet before use.

Example 3: Flammosol label that meets both transport and workplace labelling requirements (single container)

The equivalent dangerous goods (transport) classification for *Flammosol* is a class 3 (flammable liquid, packing group II) and a class 6.1 (oral toxicity, packing group III). The transport markings should be in the most prominent position on the container and should be clearly distinguishable from the workplace labelling. Hazard pictograms are not included on the workplace label panel as the equivalent class labels appear on the transport panel.

Transport markings label portion (to comply with transport Regulations)



Workplace information label panel

Flammosol	Contains: Aliphatic hydrocarbon 95%
	Toxicole 5%
DANGER	
Highly flammable liquid and vapour Toxic if swallowed Causes skin irritation	4 L
IF ON SKIN (or hair): Take off contaminate	d clothing and wash before reuse.
Rinse skin using plenty of soap and water.	
If skin irritation occurs: Get medical advice/	attention.
IF SWALLOWED: Immediately call a POIS mouth	ON CENTRE or doctor/physician. Rinse
In case of fire: Use powder for extinction.	
Keep away from sparks and open flames	– No smoking.
Keep container tightly closed.	
Ground/bond container and receiving equip	oment.
Use explosion-proof electrical equipment.	
Use only non-sparking tools.	
Take precautionary measures against stati	c discharge.

Wear protective gloves and eye and face protection.

Wash hands thoroughly after handling.

Do not eat, drink or smoke when using this product.

Store locked up in a well-ventilated place. Keep cool.

Dispose of contents/container in accordance with Jurisdictional Regulations.

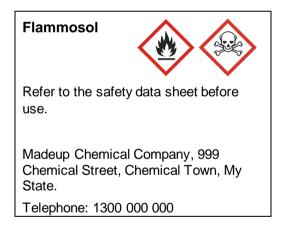
Madeup Chemical Company, 999 Chemical Street, Chemical Town, My State.

Telephone: 1300 000 000 www.madeup-chemical-company.com.au

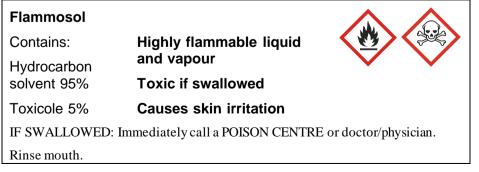
Example 4: Flammosol labels appropriate for small containers

The amount of information included on the label of a small container will vary. It will be dependent on the size and shape of the container and the number of label elements to be included, particularly where the hazardous chemical meets the criteria for multiple hazard classes. As a mandatory minimum, small containers must be labelled with the product identifier, manufacturer or importer information and hazard pictograms or hazard statements. Labels for small containers or packages must include as much labelling information as reasonably practicable

This example contains the minimum labelling information permitted and a reference to the safety data sheet.



This label has sufficient room to include additional labelling information. Following the guidance provided in <u>Appendix E</u>, hazard statements, the identity and proportions of the hazardous ingredients, critical first aid instructions and reference to the safety data sheet have been included.



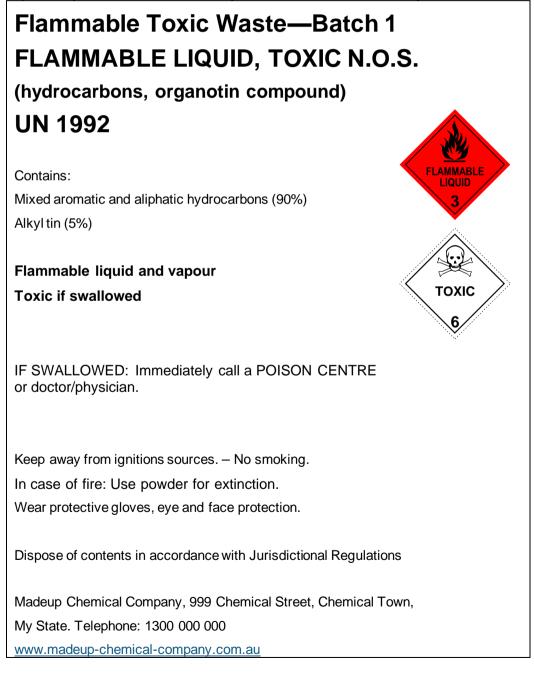
Additional information is listed in the safety data sheet

Madeup Chemical Company, 999 Chemical Street, Chemical Town, My State. Telephone: 1300 000 000

Example 5: Examples of labels for hazardous waste

Hazardous Waste label that meets both transport and workplace labelling requirements (single container)

Selected precautionary statements relating to first aid instructions, accident prevention and personal protective equipment and disposal advice have been included. Hazard pictograms have not been included as the corresponding transport class labels already appear. The generic type of waste solvent is expected to be known e.g. alcohols, esters, ketones, aliphatic hydrocarbons, aromatic hydrocarbons or chlorinated hydrocarbons.



Hazardous Waste label that meets workplace labelling requirements and transport inner packaging requirements.

The main differences between this and the previous example are that hazard pictograms are used and the proper shipping name and UN number are not included.

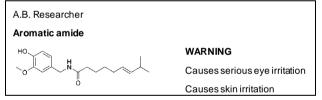
Flammable Toxic Waste—Batch 1
Contains:
Mixed aromatic and aliphatic hydrocarbons (90%) Alkyl tin (5%)
Flammable liquid and vapour
Toxic if swallowed
IF SWALLOWED: Immediately call a POISON CENTRE or doctor/physician.
Keep away from ignitions sources. No smoking.
In case of fire: Use powder for extinction.
Wear protective gloves, eye and face protection. Dispose of contents in accordance with Jurisdictional Regulations
Madeup Chemical Company, 999 Chemical Street, Chemical Town, My State. Telephone: 1300 000 000
www.madeup-chemical-company.com.au

Labelling of hydrochloric acid waste that meets workplace labelling requirements and transport inner packaging requirements


Hydrochloric acid waste		
	May be corrosive to metals Causes serious eye damage	
Wear eye/face protection IF IN EYES: Rinse cautiously v	vith water for several minutes.	
Remove contact lenses, if pres	ent and easy to do so. Continue rinsing.	
Immediately call a POISON	CENTRE or doctor/physician.	
000 000	99 Chemical Street, Chemical Town, My State. Telephone: 1300	
http://www.madeup-chemica	I-company.com.au/	

Example 6: Example labels for research chemicals or samples for analysis

In this example, the chemical identity and some of the hazardous properties are known, and are therefore included on the label.



In this example, the identity of the chemical is known. However, the hazardous properties have not been determined.



Note: For the two examples above, a generic name in accordance with <u>Appendix C</u> should be used, as chemical structures are difficult to communicate in the event of an incident.

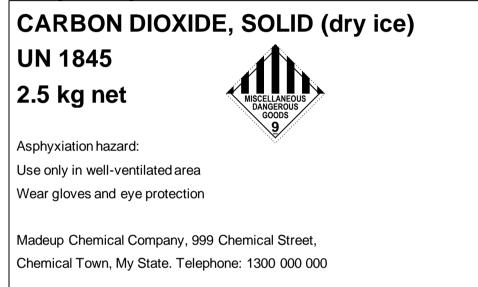
In the following example, neither the identity nor the hazardous properties of the substance are known.

ABR14b	CAUTION	
(Uncharacterised substance)	Unknown properties	

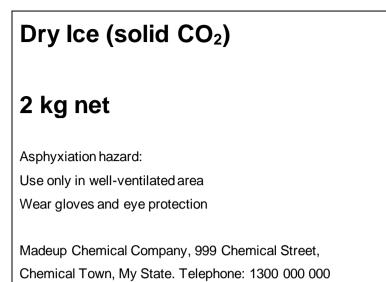
Example 7: Example labels for a substance not otherwise classifiable under the GHS

The following two example labels are for carbon dioxide (dry ice). Dry ice does not meet any of the hazard categories of the GHS, and therefore cannot be assigned any label elements. However, there are health and safety issues associated with the handling, use and storage of dry ice and information on these hazards should be included on labels.

The following label meets road transport labelling requirements. It also meets workplace labelling requirements as it includes other health and safety information applicable to its workplace storage, handling and use.



The following label meets workplace labelling requirements and road transport inner packaging requirements. No hazard pictograms or class labels are present. However, health and safety information relating to storage, handling and use in the workplace is included.



Example 8: Example label for both Poisons Standard and workplace labelling

Note: Poisons Standard markings may need to meet minimum size requirements to comply.

POISON

KEEP OUT OF REACH OF CHILDREN READ SAFETY DIRECTIONS

Flammosol FLAMMABLE LIQUID, TOXIC N.O.S.

(aliphatic hydrocarbons, toxicole)

UN 1992

Contains:

Aliphatic hydrocarbons 95%

Toxicole 5%



FIRST AID

IF ON SKIN (or hair): Take off contaminated clothing and wash before reuse.

Rinse skin using plenty of soap and water.

If skin irritation occurs: Get medical advice/attention.

IF SWALLOWED: Immediately call a POISON CENTRE or doctor/physician.

Do NOT induce vomiting.

1 L

DANGER

Highly flammable liquid and vapour

Toxic if swallowed

Causes skin irritation

SAFETY DIRECTIONS

Keep away from sparks and open flames. —No smoking. Use only non-sparking tools.

Take precautionary measures against static discharge. Ground/bond container and receiving equipment.

In case of fire: Use powder for extinction.

Keep container tightly closed. Store locked up in a well-ventilated place. Keep cool.

Wear protective gloves and eye and face protection.

Wash hands thoroughly after handling.

Do not eat, drink or smoke when using this product.

Dispose of contents/container in accordance with Jurisdictional regulations.

Refer to the safety data sheet before use.

Madeup Chemical Company, 999 Chemical Street, Chemical Town, My State. Telephone: 1300 000 000 www.madeup-chemical-company.com.au

Example 9: Example label for Poisons Standard, WHS and transport labelling

Note: Poisons Standard and transport marking may need to meet minimum size requirements to comply with their respective requirements.

POISON

KEEP OUT OF REACH OF CHILDREN

READ SAFETY DIRECTIONS

Flammosol FLAMMABLE LIQUID, TOXIC N.O.S.

(aliphatic hydrocarbons, toxicole)

UN 1992

Contains:

Aliphatic hydrocarbons 95%

Toxicole 5%



FIRST AID

IF ON SKIN (or hair): Take off contaminated clothing and wash before reuse.

Rinse skin using plenty of soap and water.

If skin irritation occurs: Get medical advice/attention.

IF SWALLOWED: Immediately call a POISON CENTRE or doctor/physician.

Do NOT induce vomiting.

1 L

DANGER

Highly flammable liquid and vapour Toxic if swallowed Causes skin irritation

SAFETY DIRECTIONS

Keep away from sparks and open flames. —No smoking. Use only non-sparking tools.

Take precautionary measures against static discharge. Ground/bond container and receiving equipment.

In case of fire: Use powder for extinction.

Keep container tightly closed. Store locked up in a well-ventilated place. Keep cool.

Wear protective gloves and eye and face protection.

Wash hands thoroughly after handling.

Do not eat, drink or smoke when using this product.

Dispose of contents/container in accordance with Jurisdictional regulations.

Refer to the safety data sheet before use.

Madeup Chemical Company, 999 Chemical Street, Chemical Town, My State. Telephone: 1300 000 000 www.madeup-chemical-company.com.au

Appendix I—Other relevant information

ADG Code (7th Edition) for download

http://www.ntc.gov.au/heavy-vehicles/safety/australian-dangerous-goods-code/

Preparation of safety data sheets for hazardous chemicals Code of practice

https://www.worksafe.qld.gov.au/__data/assets/pdf_file/0011/58178/preparation-safety-data-sheets-hazardous-chemicals-cop-2011.pdf

GHS hazard pictograms for download

www.unece.org/trans/danger/publi/ghs/pictograms.html

GHS revision 7-Official text and corrigenda:

https://unece.org/ghs-rev7-2017

Labelling of Agricultural and Veterinary chemicals

https://apvma.gov.au/registrations-and-permits/labelling-codes

The Poisons Standard (the SUSMP)

http://www.tga.gov.au/industry/scheduling-poisons-standard.htm

UN Model Regulations for the Transport of Dangerous Goods

http://www.unece.org/index.php?id=46066&L=0